PNNL-18196



Prepared for the U.S. Department of Energy under Contract DE-AC05-76RL01830

Hanford Site Secondary Waste Roadmap

January 2009

Prepared for

U. S. Department of Energy Office of Environmental Management



DISCLAIMER

This report was prepared as an account of work sponsored by an agency of the United States Government. Neither the United States Government nor any agency thereof, nor Battelle Memorial Institute, nor any of their employees, makes **any warranty, express or implied, or assumes any legal liability or responsibility for the accuracy, completeness, or usefulness of any information, apparatus, product, or process disclosed, or represents that its use would not infringe privately owned rights**. Reference herein to any specific commercial product, process, or service by trade name, trademark, manufacturer, or otherwise does not necessarily constitute or imply its endorsement, recommendation, or favoring by the United States Government or any agency thereof, or Battelle Memorial Institute. The views and opinions of authors expressed herein do not necessarily state or reflect those of the United States Government or any agency thereof.

PACIFIC NORTHWEST NATIONAL LABORATORY operated by BATTELLE for the UNITED STATES DEPARTMENT OF ENERGY under Contract DE-AC05-76RL01830

Printed in the United States of America

Available to DOE and DOE contractors from the Office of Scientific and Technical Information, P.O. Box 62, Oak Ridge, TN 37831-0062; ph: (865) 576-8401 fax: (865) 576 5728 email: reports@adonis.osti.gov

Available to the public from the National Technical Information Service, U.S. Department of Commerce, 5285 Port Royal Rd., Springfield, VA 22161 ph: (800) 553-6847 fax: (703) 605-6900 email: orders@nits.fedworld.gov online ordering: http://www.ntis.gov/ordering.htm

Hanford Site Secondary Waste Roadmap

January 2009

Prepared for

U. S. Department of Energy Office of Environmental Management

Summary

The U.S. Department of Energy (DOE) is making plans to dispose of 54 million gallons of radioactive tank wastes at the Hanford Site near Richland, Washington. The high-level wastes and low-activity wastes will be vitrified and placed in permanent disposal sites. However, there will also be secondary wastes that will be generated during this process, and these need to be processed and disposed of also. There are significant uncertainties associated with the processing of these secondary wastes, and the Department of Energy Office of Waste Processing sponsored a meeting to develop a roadmap to outline the steps necessary to design the secondary waste forms. Representatives from DOE, the U.S. Environmental Protection Agency, the Washington State Department of Ecology, the Oregon Department of Energy, Nuclear Regulatory Commission, technical experts from the DOE national laboratories, academia, and private consultants convened in Richland, Washington, during the week of July 21-23, 2008, to participate in a workshop to identify the risks and uncertainties associated with the treatment and disposal of the secondary wastes and to develop a roadmap for addressing those risks and uncertainties. This report describes the results of the roadmap meeting in Richland.

Processing of the tank wastes will generate secondary wastes, including routine solid wastes and liquid process effluents. Solid wastes from the waste treatment facilities may include failed equipment, decontamination wastes, high-efficiency particulate air filters, carbon absorption beds, silver mordenite iodine sorbent beds, and spent ion exchange resin. Liquid wastes may include process condensates and scrubber/off gas treatment liquids from the thermal waste treatment processes. After packaging, the solid secondary wastes will be sent to the Integrated Disposal Facility (IDF) for disposal. The liquid-effluent secondary wastes will be sent to the Effluent Treatment Facility (ETF) for further treatment and disposal, either as treated liquid effluent under the ETF State Wastewater Discharge Permit or as solidified liquid effluents under the Dangerous Waste Permit for disposal at the IDF. The secondary waste roadmap workshop focused on the waste streams that contained the largest fractions of the ¹²⁹I and ⁹⁹Tc that the IDF risk assessment analyses were showing to have the largest contribution to the estimated IDF disposal impacts to groundwater. Thus, the roadmapping effort was to focus on the scrubber/off-gas treatment liquids with ⁹⁹Tc to be sent to ETF for treatment and solidification and the silver mordenite and carbon beds with the captured ¹²⁹I to be packaged and sent to the IDF.

At the highest level, the secondary waste roadmap includes elements addressing regulatory and performance requirements, waste composition, preliminary waste form screening, waste form development, process design and support, and validation. The regulatory and performance requirements activity will provide the secondary waste-form performance requirements. The waste-composition activity will provide workable ranges of secondary waste compositions and formulations for simulants and surrogates. Preliminary waste form screening will identify candidate waste forms for immobilizing the secondary wastes. The waste form development activity will mature the waste forms, leading to a selected waste form(s) with a defensible understanding of the long-term release rate and input into the critical decision process for a secondary waste treatment process/facility. The process and design support activity will provide a reliable process flowsheet and input to support a robust facility design. The validation effort will confirm that the selected waste form meets regulatory requirements. The final outcome of the implementation of the secondary wastes.

At the next level of the roadmap, the primary activities are further divided into sub-activities, and programmatic, regulatory, and technical risks and uncertainties for each sub-activity are identified. The work necessary to address the programmatic, regulatory, and technical risks and uncertainties identified through the Secondary Waste Roadmap Workshop are assembled into several program needs elements.

Programmatic/Regulatory needs include:

- Select and deploy Hanford tank waste supplemental treatment technology
- Provide treatment capability for secondary waste streams from tank waste treatment
- Develop consensus on secondary waste form acceptance.

Technology needs include:

- Define secondary waste composition ranges and uncertainties
- Identify and develop waste forms for secondary waste immobilization and disposal
- Develop test methods to characterize secondary waste form performance.

Details for each of these program elements are provided.

In the document that follows, the introduction (Section 1) provides background information regarding the Hanford Site, the waste-disposal program being conducted there, and the process followed to develop the secondary waste roadmap. Section 2 provides the overarching roadmap diagram, and Section 3 describes the key dimensions and level 2 roadmaps addressed by the workshop. Section 4 describes the need elements for addressing secondary waste risks and uncertainties, and the appendices provide background information for the roadmap meetings (Appendix A), regulatory drivers (Appendix B), waste composition (Appendix C), and waste forms (Appendix D).

Acronyms

AEA	Atomic Energy Agency	
ALARA	as low as reasonably achievable	
ANL	Argonne National Laboratory	
ASTM	ASTM International, a consensus standards organization	
AWT-x	label for alternate waste treatment needs	
BBI	best basis inventory	
BNI	Bechtel National, Inc.	
CD	critical decision	
CERCLA	Comprehensive Environmental Response, Compensation, and Liability Act	
COC	constituent of concern	
CUA	The Catholic University of America	
DOE	U.S. Department of Energy	
DQ-x	label for data quality needs	
DQO	data quality objectives	
EIS	environmental impact statement	
EM	Office of Environmental Management (DOE)	
EPA	U.S. Environmental Protection Agency	
ETF	Effluent Treatment Facility	
DI-x	label for understanding disposal interaction needs	
GW	groundwater	
HDW	Hanford Defined Waste model	
HEPA	high-efficiency particulate air	
HLW	high-level waste	
HTWOS	Hanford Tank Waste Operations Simulator	
IDF	Integrated Disposal Facility	
IHLW	immobilized high-level waste	
ILAW	immobilized low-activity waste	
INL	Idaho National Laboratory	
LAW	low-activity waste	
LBNL	Lawrence Berkeley National Laboratory	
LDR	land disposal restriction	
NRC	U.S. Nuclear Regulatory Commission	
ORNL	Oak Ridge National Laboratory	
ORP	Office of River Protection	

PA	performance assessment	
PAM-x	label for performance assessment modeling needs	
PCT	product consistency test (Standard Test Method ASTM C1285, current revision)	
PDS-x	label for process and design support needs	
POG	point of generation	
PNNL	Pacific Northwest National Laboratory	
PV-x	label for performance validation needs	
QA	quality assurance	
QC	quality control	
RBT	risk budget tool	
RBT-x	label for risk budget tool needs	
RCRA	Resource Conservation and Recovery Act	
RR-x	label for regulatory requirements needs	
R&T	research and technology	
SIM-x	label for waste simulant needs	
SPFT	single-pass flow through (Standard Test Method ASTM C1662, current revision)	
SRNL	Savannah River National Laboratory	
SRS	Savannah River Site	
SW	solid waste	
TC	tank closure	
TI-x	label for tank inventory needs	
TM-x	label for release mechanism testing needs	
TRA	technology readiness assessment	
WAC	waste acceptance criteria	
WAC-x	label for waste acceptance criteria needs	
WC-x	label for waste composition needs	
WF-x	label for waste form development needs	
WF-PA-x	label for waste form development/performance assessment needs	
WFA-x	label for waste form aging needs	
WFS-x	label for waste form screening needs	
WR-x	label for waste retrieval needs	
WTP	Waste Treatment and Immobilization Plant	
WTP-x	label for WTP waste treatment needs	

Sum	mary		iii	
Acro	onyms	5	v	
1.0	Intro	Introduction		
	1.1	Background	1.1	
	1.2	Roadmapping	1.2	
	1.3	Secondary Waste Roadmap Development	1.3	
2.0	Ove	rarching Level 1 Roadmap	2.1	
	2.1	Roadmap Levels	2.1	
	2.2	Level 1 Primary Activities	2.1	
	2.3	Level 1 Sequencing, Primary Outcomes, and Key Feedback Loops	2.3	
	2.4	Cross Cutting Activity	2.4	
3.0	Leve	el 2 Roadmaps	3.1	
	3.1	Regulatory Requirements	3.1	
		3.1.1 Regulatory Requirements Sub-Activities	3.1	
		3.1.2 Regulatory Requirements Sequencing	3.1	
		3.1.3 Risks and Needs for Each Regulatory Requirements Sub-Activity	3.2	
	3.2	Waste Composition	3.5	
		3.2.1 Waste Composition Sub-Activities	3.5	
		3.2.2 Waste Composition Sequencing	3.5	
		3.2.3 Risks and Needs for Each Waste Composition Sub-Activity	3.6	
	3.3	Preliminary Waste Form Screening	3.9	
		3.3.1 Waste Form Screening Sub-Activities	3.9	
		3.3.2 Preliminary Waste Form Screening Sequencing	3.9	
		3.3.3 Risks and Needs for Each Waste Form Screening Sub-Activity	3.10	
	3.4	Waste Form Development	3.13	
		3.4.1 Waste Form Development Sub-Activities	3.13	
		3.4.2 Waste Form Development Sequencing	3.13	
		3.4.3 Risks and Needs for Each Waste Form Development Sub-Activity	3.14	
	3.5	Validation	3.17	
		3.5.1 Validation Sub-Activities	3.17	
		3.5.2 Validation Sequencing	3.17	
		3.5.3 Risks and Needs for Validation	3.17	
	3.6	Process and Design Support	3.18	
		3.6.1 Process and Design Support Sub-Activities	3.18	

Contents

		3.6.2 Design Support Sequencing	3.18
		3.6.3 Risks and Needs for Process and Design Support	3.19
4.0	Prog	ram Need Elements to Address Secondary Waste Risks and Uncertainties	4.1
	4.1	Select and Deploy Hanford Tank Waste Supplemental Treatment Technology	4.1
	4.2	Provide Treatment Capability for Secondary Waste Streams from Tank Waste	
		Treatment	4.2
	4.3	Develop Consensus on Secondary Waste Form Acceptance	4.2
	4.4	Define Secondary Waste Composition Ranges and Uncertainties	4.2
	4.5	Identify and Develop Waste Forms for Secondary Waste Immobilization and Disposal	4.3
	4.6	Develop Test Methods for Secondary Waste Form Characterization	4.5
5.0	Refe	rences	5.1
Appe	endix	A: Secondary Waste Roadmap Workshop Agenda	A.1
Appe	endix	B: Secondary Waste Treatment and Disposal Needs Summary—Regulatory Drivers	B.1
Appe	endix	C: Secondary Waste Treatment and Disposal Needs Summary—Waste Composition	C.1
Appe	endix	D: Secondary Waste Treatment and Disposal Needs Summary—Waste Form	D.1

Figures

2.1. Level 1—Overarching Secondary Waste Roadmap	2.2
3.1. Level 2—Regulatory Requirements	3.4
3.2. Level 2—Waste Composition	3.8
3.3. Level 2—Preliminary Waste Form Screening	3.12
3.4. Level 2—Waste Form Development	3.16
3.5. Level 2—Validation	3.18
3.6. Level 2—Process and Design Support	3.19

Tables

1.1.	Secondary Waste Roadmap Advisory Panel	1.4
1.2.	Regulatory Drivers Working Group Participants	1.4
1.3.	Waste Composition Working Group Participants	1.4
1.4.	Waste Form Working Group Participants	1.5
3.1.	Secondary Waste Treatment and Disposal Needs Summary Tables Legend for Appendix B	3.3
3.2.	Secondary Waste Treatment and Disposal Needs Summary Legend for Appendix C	3.7
3.3.	Secondary Waste Treatment and Disposal Needs Summary Legend for Appendix D	3.11

1.0 Introduction

The process of immobilizing Hanford's 54 million gallons of radioactive tank wastes will generate secondary wastes that will need treatment and disposal. Liquid secondary waste from the treatment of tank waste is expected to be processed through the Effluent Treatment Facility (ETF) with a proposed new solidification treatment unit and stabilized in a grout-encapsulated solid waste form to be disposed of in the Integrated Disposal Facility (IDF). Risk assessments indicate that ⁹⁹Tc is the key contaminant for groundwater impacts (with ¹²⁹I also of concern). However, there are significant uncertainties associated with secondary waste and these predicted groundwater impacts. There are also significant uncertainties associated with the treatment and disposal of solid secondary wastes associated with treatment of tank waste at Hanford.

At the request of the U.S. Department of Energy (DOE) Office of River Protection (ORP), DOE's Office of Waste Processing (DOE EM-21) agreed to sponsor a meeting to develop a roadmap to outline the steps necessary to design the secondary waste form to resolve uncertainties associated with disposal of secondary waste from treatment of tank waste at Hanford. Representatives from DOE, the U.S. Environmental Protection Agency (EPA), the Washington State Department of Ecology (Ecology), the Oregon Department of Energy, Nuclear Regulatory Commission, technical experts from the DOE national laboratories, academia, and private consultants convened in Richland, Washington, during the week of July 21-24, 2008, to participate in a workshop to identify the risks and uncertainties associated with the treatment and disposal of the secondary wastes and to develop a roadmap for addressing those risks and uncertainties. The objective of the work is to develop a roadmap outlining the technical and programmatic steps necessary to design, develop, demonstrate, and accept a baseline waste form for the treatment and disposal of secondary wastes associated with the treatment of tank wastes at Hanford. This report presents the roadmap developed from that meeting.

1.1 Background

The Hanford Site in southeast Washington State has 54 million gallons of radioactive and chemically hazardous wastes stored in 177 underground tanks. Wastes have been retrieved from seven of these tanks and placed within the other remaining tanks. The wastes were generated as a result of more than 30 years of plutonium production in support of the nation's defense programs. ORP's mission is to retrieve and treat Hanford's tank waste and close the tank farms to protect the Columbia River, which marks the northern and eastern boundary of the Site. To pursue this mission, ORP, through its contractors, is constructing the Waste Treatment and Immobilization Plant (WTP) to convert the radioactive and hazardous wastes into stable glass waste forms for disposal. Supplemental treatment technologies are also being pursued to provide additional immobilization capacity for low-activity tank wastes. Within the WTP, the pretreatment facility will receive the retrieved waste from the tank farms and separate it into two treated process streams. The low-activity waste (LAW) stream is characterized as a high-volume, low-activity liquid process stream stripped of most solids and high-activity radioisotopes. The high-level waste (HLW) stream will be a much smaller volume slurry containing most of the solids, which have the high-activity isotopes, including ¹³⁷Cs and long-lived radioisotopes. The pretreated HLW mixture will route to the High-Level Waste Vitrification Facility, and the pretreated LAW stream will route to the Low-Activity Waste Vitrification Facility and to a supplemental treatment facility. The two WTP vitrification facilities will convert these process streams into glass, which is poured directly into stainless steel canisters. The immobilized HLW (IHLW) canisters will ultimately be disposed of offsite at a

federal repository. The immobilized LAW (ILAW) canisters will be disposed of onsite in the IDF. ILAW glass produced in a supplemental treatment facility will also be disposed in the IDF.

In addition to the primary IHLW and ILAW glass waste forms, the processing of the tank wastes will generate secondary wastes, including routine solid wastes and liquid process effluents. Solid wastes from the waste treatment facilities may include failed equipment, decontamination wastes, high-efficiency particulate air (HEPA) filters, carbon absorption beds, silver mordenite iodine sorbent beds, and spent ion exchange resin. Liquid wastes may include process condensates and scrubber/off gas treatment liquids from the thermal waste treatment processes. After packaging, the solid secondary wastes will be sent to the IDF for disposal. The liquid-effluent secondary wastes will be sent to the Effluent Treatment Facility (ETF) for further treatment and disposal, either as treated liquid effluent under the ETF State Wastewater Discharge Permit or as solidified liquid effluents under the Dangerous Waste Permit for disposal at the IDF. An additional solidification treatment unit has been proposed for the ETF. This new treatment unit would solidify the ETF evaporator brines into a cement-based waste form for disposal.

Current flowsheet calculations for the WTP and supplemental treatment technologies estimate that approximately 92 percent of the ⁹⁹Tc inventory in the tanks will be disposed of in IDF with 91.5 percent of the original inventory in the immobilized low-activity waste (ILAW) glass waste form and 0.3 percent as the solid waste form from secondary waste treatment/solidification in the ETF (Crawford et al. 2008). One processing scenario involves early immobilization of LAW in the WTP LAW vitrification facility before the pretreatment facility is operational to receive liquid effluent recycle. In this scenario, 81 percent of the ⁹⁹Tc in the tanks would be disposed of as ILAW glass and 11 percent would be disposed as ETF solids.

For ¹²⁹I, the current flowsheet calculations estimate that 96 percent of the iodine tank inventory will be disposed of in IDF with approximately 20 percent of the inventory in ILAW glass and 76 percent as solid waste as silver mordenite iodine sorbent solids and carbon beds from WTP and solidified liquid wastes from ETF.

A risk assessment is being conducted to evaluate the impacts of disposal of ILAW, secondary wastes from treatment of the Hanford tank wastes, and other mixed low-level wastes in the IDF. The risk assessment effort has already shown the importance of contaminant inventory and release rate from the waste form(s). Key contaminants have been identified including ⁹⁹Tc, ¹²⁹I, uranium, chromates, and nitrates (however, these are likely to be destroyed during vitrification). Based on current understanding of waste form performance, releases from a cement waste form with immobilized secondary wastes from ETF and the secondary solid wastes from the waste treatment facilities contribute a major fraction of the impacts of the waste disposal within IDF.

1.2 Roadmapping

The DOE Office of Environmental Management (DOE-EM) describes roadmapping as

... a disciplined, consensus building, analysis, solution development, and decision-making methodology that supports strategic programmatic and project planning. Roadmap preparation focuses all parties on the needs, risk-reduction alternatives, desired end-states, and the paths that will lead to efficient and timely resource investment. (DOE-EM 2000)

Roadmapping is a tool for identifying the risks and uncertainties for both project- and program-level efforts, mapping them into solutions to reduce the risks and resolve the uncertainties, and developing the project plans to implement those solutions.

The DOE-EM office has provided draft guidance on applying roadmapping to the definition and planning of its science and technology investments (DOE-EM 2000). A four-step process, including roadmap initiation, needs assessment, technical response development, and roadmap implementation comprise the roadmapping approach. The roadmap initiation is the planning phase during which the scope, leadership, participants, and deliverables are defined. The needs assessment identifies the issues, assesses capabilities versus those issues, and identifies needs to resolve the issues and capability gaps. This secondary waste roadmapping report documents the results of the needs assessment for the Hanford secondary waste treatment. The third step in the roadmapping process is the technical response developed and prioritized. The final step is roadmap implementation in which the work and activities identified as responses to the needs assessment are conducted to resolve the issues and gaps identified. The final outcome of the roadmapping process is to identify what needs to be done, when it needs to be done, and why it needs to be done. It does not identify who will do it, where to do it, or how to do it. This overall approach was implemented in developing the secondary waste roadmap.

1.3 Secondary Waste Roadmap Development

An advisory panel was formed to guide the secondary waste roadmap development. The panel members identified in Table 1.1 were selected as representatives of DOE, the national laboratories, regulators/regulatory background, and academia.

In defining the scope for the roadmapping effort, the panel examined flowsheet information on the various secondary waste streams from the tank waste treatment processes and focused the scope on those secondary waste streams that contained the largest fractions of ¹²⁹I and ⁹⁹Tc that the IDF risk assessment analyses were showing to have largest contribution to the estimated IDF disposal impacts to groundwater. Thus, the roadmapping effort was to focus on the scrubber/off-gas treatment liquids with ⁹⁹Tc to be sent to ETF for treatment and solidification and the silver mordenite and carbon beds with the captured ¹²⁹I.

A facilitated workshop was organized to identify the programmatic, regulatory, and technical risks and uncertainties associated with the secondary waste treatment and disposal. The workshop participants, selected by the advisory panel, were assigned to one of three working groups: Regulatory Drivers Group, Waste-Composition Group, or Waste Form Group. The participants for the Regulatory Drivers Group (Table 1.2) were selected for their knowledge and experience with regulatory issues associated with waste treatment and disposal at Hanford. Participants for the Waste Composition Group (Table 1.3) were selected for their experience with the Hanford Tank Farms, Waste Treatment Plant and ETF flowsheets, and iodine and technetium process chemistry. Participants for the Waste Form Group (Table 1.4) were selected for their experience with low-level waste stabilization and immobilization forms, waste form testing, and waste disposal system performance assessments (PAs).

Role	Participant	Affiliation
Lead	Moses Jaraysi	CH2M HILL
Panel	Jim Honeyman	CH2M HILL
Panel	David Esh	Nuclear Regulatory Commission
Panel	David Kosson	Vanderbilt University
Panel	Ben Harp/Billie Mauss	DOE-ORP
Panel	Jeff Griffin	Savannah River National Laboratory (SRNL)
Panel	Steve Krahn	DOE-EM
Panel	Tom Brouns	Pacific Northwest National Laboratory (PNNL)
Panel	Suzanne Dahl/Ed Fredenburg	Washington State Department of Ecology

 Table 1.1.
 Secondary Waste Roadmap Advisory Panel

Role	Participant	Affiliation
Lead	Moses Jaraysi	CH2M HILL
Facilitator	Elizabeth McManus	Ross & Associates
	David Esh	Nuclear Regulatory Commission
	Dave Bartus	Environmental Protection Agency
	Brenda Becker-Khaleel	Washington State Department of Ecology
	Bud Derrick	Washington State Department of Ecology
	Suzanne Dahl	Washington State Department of Ecology
	Kelly Elsethagen	Washington State Department of Ecology
	Dirk Dunning	Oregon Department of Energy
	Linda Lehman	CH2M HILL
	Tom Brouns	PNNL
	Steve Krahn	DOE-HQ

 Table 1.3.
 Waste Composition Working Group Participants

Role	Participant	Technical Area
Lead	Jim Honeyman (CH2M HILL)	Tank Farms
Facilitator	Elizabeth McManus (Ross & Associates)	Facilitator
	Gary Smith (PNNL)	WTP Flowsheets, Simulants
	Scott Saunders (Bechtel National, Inc., BNI)	WTP Flowsheets
	Randy Scheele (PNNL)	Iodine chemistry, simulants,
	David Shuh (Lawrence Berkeley National Laboratory	Tc chemistry, Process
	[LBNL])	Chemistry
	Steve Agnew (Consultant)	Radionuclide/Waste Chemistry
	Kristi Lueck (Fluor)	ETF Treatment
	Robbie Biyani (Ecology)	Regulatory Compliance
	Jerry Yokel (Ecology)	Regulatory Compliance
	Ed Fredenburg (Ecology)	Regulatory Compliance

Role	Participant	Technical Area
Lead	Larry Bagaasen (PNNL)	Materials, Waste Forms, Supplemental Treatment
Facilitator	Elizabeth McManus	Facilitator
	Joe Westsik (PNNL)	Low-Temperature Immobilization
	Denis Strachan (PNNL)	Waste Form Testing & Performance
	Christine Langton (SRNL)	Cementitious Materials
	Jeff Serne (PNNL)	Waste Form Performance, Radionuclide Transport
	Larry Lockrem (CH2M HILL)	Waste Form Testing
	Fred Mann (CH2M HILL)	Performance Assessment
	David Kosson/Kevin Brown	Waste Form Testing, Performance, Assessment
	(Vanderbilt University)	
	Dave Maloney (CH2M HILL)	Waste Form Testing
	Brad Mason	Steam Reforming Mineral Waste Form
	Mike Grutzeck (Pennsylvania	Hydroceramic Cement
	State University)	
	Arun Wagh (Argonne National	Ceramicrete Phosphate Ceramic
	Laboratory [ANL])	
	Ian Pegg (The Catholic University	Duralith Geopolymer
	of America [CUA])	
	Jim Honeyman (CH2M HILL)	Tank Farms Operations
	Robbie Biyani (Ecology)	Regulatory Compliance
	Jerry Yokel (Ecology)	Regulatory Compliance
	Ed Fredenburg (Ecology)	Regulatory Compliance

Table 1.4. Waste Form Working Group Participants

The Secondary Waste Roadmap workshop was held July 21-23, 2008, in Richland, WA. The workshop agenda is provided in Appendix A. Following background briefings, the working groups met to identify the risks and uncertainties in their particular areas of focus.

The Regulatory Group considered

- Land disposal restrictions and drinking water standards
- WTP and ETF permit conditions and DOE orders
- Waste form performance
- Waste form characteristics

The Waste Composition Group considered

- Tank inventory
- LAW treatment options
- Tc and I path through WTP and Supplemental Treatment flowsheets
- Tc and I surrogates
- Secondary waste simulants.

And the Waste Form Group considered

- Waste form selection
- Contaminant release mechanisms

- Testing methodologies to determine waste form performance
- Demonstration, verification, and monitoring to validate waste form performance
- Waste form component interactions with disposal system and vadose zone
- Data and modeling requirements for assessing long-term performance.

The deliberations of the working groups were summarized in tables that 1) identify the risks and uncertainties with each regulatory, technical, or programmatic area, 2) describe in more detail the specific need, 3) list key inputs required to address the need, and 4) describe the expected outcomes. The secondary waste treatment and disposal needs summary tables for the Regulatory Drivers, Waste Composition, and Waste Form working groups are provided in Appendices B, C, and D, respectively.

Following the 3-day workshop, a smaller roadmapping team composed of the available advisory panel members or their delegates, the group leaders, two process-chemistry experts, and the workshop facilitator met to examine the risks and uncertainties identified by the workshop participants and to organize them into related groups of needs and lay out the technical sequencing of activities to address those needs. The group used an exercise with movable hexagons to organize all the risks and uncertainties identified during the workshop into "story lines" to describe what work needed to happen to navigate and manage risks and make effective decisions about secondary waste. The result of this exercise was a series of sequenced activities and sub-activities, key decision points, and outcomes and feedback loops. Their related risks and uncertainties that form the basis for the secondary waste roadmap were also included. These activities and sub-activities as well as the sequencing and dependencies are described in the following sections.

2.0 Overarching Level 1 Roadmap

The end "destination" of the secondary waste roadmap was discussed in the workshop and established as a "Compliant, Effective, Timely, Cost-Effective Secondary Waste Disposal." The first 3 days of the workshop were structured to identify all of the risks and uncertainties associated with getting to this destination while the fourth day focused on arranging these risks into sets of activities that could be logically sequenced to generate the roadmap to this destination. The roadmapping group on the fourth day determined that roadmaps with different levels of detail would be the most effective way to arrange the products of the workshop.

2.1 Roadmap Levels

Part of the roadmap structure was established by the advisory panel to facilitate the organization of the workshop. Regulatory drivers, secondary waste composition, and waste form were three primary activities that needed to be addressed in a secondary waste roadmap. The roadmapping team determined that a Level 1 overarching road map should include a primary activity related to regulatory drivers and a primary activity related to waste composition, but the waste from efforts needed to be broken into a few primary activities to be useful. These primary activities were sequenced to generate the Level 1 roadmap shown in Figure 2.1, and all the identified risks were coarsely divided between the different primary activities. The Level 1 primary activities and sequencing efforts are discussed in this section.

The next step in the process was to divide each of the primary activities into the number of sub-activities necessary to collect all the identified risks for a given primary activity into meaningful groups. These sub-activities and the associated groups of risks/needs were then sequenced to generate the Level 2 roadmaps discussed in Section 3.

There were additional discussions related to a Level 3 roadmap that would define the work breakdown structure necessary to address the needs in each sub-activity. There was general agreement that this would be a useful activity but was beyond the scope of this workshop.

2.2 Level 1 Primary Activities

The roadmapping group determined that the secondary waste form activity should be broken into a screening activity, a development activity, a validation activity, and a design support activity. After splitting the waste form into these four primary activities, there were six primary activities that made up the Level I overarching roadmap:

- Identification of applicable regulatory and performance requirements
- Defining the envelope of secondary waste compositions
- Conducting a preliminary waste-form screening process that narrows the list of potential secondary waste form candidates to one or a few waste forms that merit additional investment
- Development of the selected waste forms to determine the controlling release mechanism in order to optimize waste form performance for the expected secondary waste envelope and to develop models to predict waste form performance over PA time periods
- Validation of waste form performance in disposal conditions and post disposal
- Supply process and design support information for constructing the secondary waste treatment facility

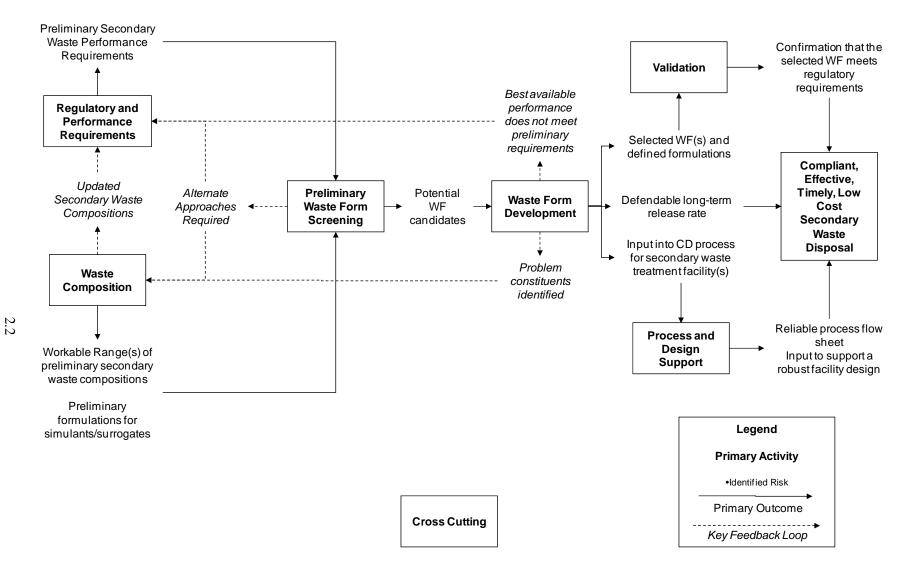


Figure 2.1. Level 1—Overarching Secondary Waste Roadmap

2.3 Level 1 Sequencing, Primary Outcomes, and Key Feedback Loops

After determining the list of primary activities, the next step in the process was to establish the sequencing of these activities. To facilitate the sequencing, primary outcomes and key feedback loops were generated for each primary activity. The resulting Level 1 overarching road map is shown in Figure 2.1.

The regulatory and waste-composition activities could start independently of each other. The regulatory requirements are somewhat dependent on the hazardous constituents that make it into the secondary waste stream, but assuming that some of the constituents in the tank inventories make it to the secondary waste stream allows the regulatory activity to generate preliminary secondary-waste performance requirements. The waste composition activity can be started using existing information, but will initially have large uncertainties due to tank inventory, retrieval, flowsheet, and alternate technology selection uncertainties. The primary outcomes from this activity are a workable range of preliminary secondary waste compositions and preliminary formulations for simulants. As decisions are made and the primary treatment technology flowsheets are finalized, changes to the range of potential secondary wastes may generate a feedback loop that will require a refinement in the regulatory requirements.

The outcomes of the regulatory and waste-composition activities feed the preliminary waste form screening process. This screening process is necessary because there was a clear desire to be broad in the consideration of possible waste forms but there are not sufficient resources to do extensive development on all possible candidates. The primary outcome of this screening activity is a short list of potential candidates that merit further investment. This screening activity could point out that there are no secondary waste form candidates that have the potential to meet all waste performance requirements for the full range of waste streams. This possibility is covered by the feedback loop to the regulatory requirements and waste-composition activities.

The list of potential waste form candidates feeds the waste form development activity. The waste form development portion of the roadmap makes an additional investment in one or more candidate waste forms to better understand the characteristics of the waste form that control contaminant release. This understanding is necessary to generate the main outcomes of this activity: a single or set of high performing waste forms with defined formulations, a defendable long-term release rate to support a decision for secondary waste disposal, and input into the critical decision process to support design and construction of a secondary waste treatment facility. This waste form development activity may determine that the best available performance does not meet all the preliminary waste performance requirements, which would lead to a feedback loop to the regulatory activity. This activity may also discover that specific secondary waste constituents are problematic for the secondary waste form and might be handled differently in the primary waste treatment processes. This possibility is shown as a feedback loop to the secondary waste-composition activity.

The selected secondary waste forms feed the validation activity. This activity verifies that the waste form performs in the disposal environment as predicted by the development activity. The primary outcome from this activity is a confirmation that the waste form meets regulatory requirements.

The critical decision input feeds the process and design support activity. The primary outcome from this activity is a reliable process flow sheet that supports a robust facility design. Although feedback loops from the validation and process/design support activities are possible, they are not shown on the overarching roadmap in Figure 2.1 because these activities should only be initiated after there is a high level of confidence that the selected waste form will meet all requirements and support a reliable process flow sheet.

2.4 Cross Cutting Activity

Several general risks were identified in the workshop that could be applied to any of the primary activities. Rather than listing these risks for each activity, a crosscutting activity was added to Figure 2.1 to cover these items. The data quality (DQ) risk DQ-1 and risks associated with uncertainty management and decision acceptance were placed in the cross-cutting activity. These risks generally related to making sure that data were collected at a quality level (e.g., accuracy, precision, and detection limit) that supports the drivers for those data. These cross-cutting risks also related to overall acceptance of the decisions generated from each activity and appropriate treatment of uncertainty at different points in the roadmap.

Data quality objective (DQO) studies were identified as the primary need necessary to address the data quality risks. Working groups that included all the stakeholders, decision makers, and implementing contractors were identified as a need to facilitate acceptance of final secondary waste decisions. An overall program strategy for dealing with uncertainty was identified as a need to allow for a balance between making progress with the best available data while maintaining sufficient program flexibility to adjust to reductions in uncertainties that will naturally occur as the primary Hanford tank waste treatment processes mature.

3.0 Level 2 Roadmaps

This section describes the key dimensions addressed by the workshop, including the regulatory requirements, waste composition, preliminary waste form screening (WFS), waste form development, validation, and process design support with their sub-activities, sequencing, risks, and needs.

3.1 Regulatory Requirements

A full and timely understanding of regulatory requirements is critical to efficient selection and design of a compliant waste form. Resolving risks associated with regulatory requirements is anticipated to be an iterative process where an initial understanding of standards to be addressed and regulatory drivers provides a basis for waste form development and performance assessment. These activities, along with risk budgeting work, in turn provide a basis for the development of final waste acceptance criteria. The roadmap anticipates a collaborative approach for developing regulatory requirements where the regulatory agencies work with waste form designers to understand and evaluate how to optimize waste form performance.

3.1.1 Regulatory Requirements Sub-Activities

The regulatory requirements risks fell into four sub-activities:

- Identification of applicable regulatory requirements and parameters
- Responding to input and findings from the waste form development Performance Assessment
- Implementation of the Hanford Risk Budget Tool (RBT)
- Development of final waste acceptance criteria.

3.1.2 Regulatory Requirements Sequencing

As described above, the roadmapping team anticipates that resolving risks associated with regulatory requirements will be an iterative process where an initial understanding of standards and regulatory drivers informs waste form development and performance assessment and these activities, along with risk budgeting work, in turn provide a basis for the development of final waste acceptance criteria. The resulting Regulatory Requirements Level 2 Roadmap is shown in Figure 3.1.

The sequence of activities begins with identification of standards to be addressed. This is a critical first step in setting the understanding of what regulatory requirements must be addressed. The initial list identified by the Regulatory Drivers Group is as follows:

- EPA and Ecology requirements under the Resource Conservation and Recovery Act and, in Washington State, the Hazardous Waste Management Act, including waste designation and land-disposal restriction treatment standards
- EPA and Ecology drinking water standards under the Clean Water Act, particularly with respect to verifying that the waste form is adequately protective of groundwater
- DOE and Nuclear Regulatory Commission requirements for waste determination
- DOE requirements for radioactive waste management and low-level waste disposal (DOE 1999)

• DOE requirements for achieving as low as reasonably achievable (ALARA) standards.

Once the standards to be addressed are identified, the roadmap calls for collaborative work with regulators to develop a more refined understanding of likely requirements. This will include evaluating where standards have the potential to conflict with one another or to otherwise drive waste form development in different directions. It also will involve work to reach an understanding of how applicable standards will be applied in the specific environmental setting at Hanford and in light of pre-existing contamination. Additional applicable standards may be identified as part of this dialogue. The result of this work should be a more refined understanding of likely regulatory requirements adequate to support the performance of the Waste Form Development Performance Assessment and application of the Hanford RBT. The RBT is a model for examining the cumulative risk to the vadose zone and groundwater from all waste previously disposed of in the IDF and those wastes expected to be disposed of in IDF in the future.

Feedback from the Waste Form Development Performance Assessment and application of the Hanford RBT will result in further refinement of likely regulatory requirements and identification of the driving inputs, parameters, and assumptions for developing waste acceptance criteria. The desired outcome of this process is a set of preliminary waste form requirements that can be used in waste form selection, development, and testing.

3.1.3 Risks and Needs for Each Regulatory Requirements Sub-Activity

The product of the first 3 days of the roadmap workshop was a group of risks and an understanding of what would be needed to address and manage risk. Table 3.1 lists the legend for the numbering of the risks in the Regulatory Group risks and uncertainties in Appendix B. On the fourth day of the workshop, the roadmapping team binned each of the risks into sets of sequenced activities that make up the secondary waste roadmap. The following sections summarize the risks and needs that were identified during the early part of the workshop and show how they were binned into the regulatory requirements sub-activities of the roadmap. In addition to the specific risks associated with each sub-activity, the timing and certainty of the Record of Decision for the Tank Closure and Solid Waste Environmental Impact Statement (TC/SW EIS) was identified as a risk for all of the regulatory requirement sub-activities. An unexpected delay in TC/SW EIS timing, or an unexpected or uncertain result, could inhibit the ability to properly identify and apply regulatory requirements or could result in changes in the understanding of the regulatory status of tank waste.

3.1.3.1 Regulatory Requirements

Regulatory requirement (RR) risks RR-1 through RR-8 were binned into the sub-activity on identifying regulatory requirements and parameters. These risks generally focus on the ability to understand and gain agreement from regulators on what standards apply and how applicable standards will be implemented for secondary waste. For example, the ability to gain timely and durable agreement on applying hazardous waste designation requirements for the secondary waste to identify which waste codes and associated land-disposal restriction treatment standards apply was identified as a risk in this area. The primary need that was identified to address these risks was a mechanism that facilitated timely agreement to the applicable requirements and consistent interpretation of the standards that apply.

3.1.3.2 Waste Form Development Performance Assessment

Waste form development/performance assessment (WF-PA) risks WF-PA-1 through WF-PA-5 were binned into the sub-activity on responding to input and findings from the Waste Form Development Performance Assessment. These risks focus on how technical imperatives may limit the ability of a secondary waste form to meet all regulatory requirements and on the potential for regulatory requirements to constrain waste form evaluation and development in ways that result in sub-optimal results. The main need identified to address these risks was a regulatory process that worked with waste form development efforts to allow potentially promising waste forms that might significantly reduce risk to continue to be evaluated even though they might not meet all requirements for all constituents of concern (COCs).

3.1.3.3 Risk Budget Tool

Risks RBT-1 and RBT-2 were binned into the sub-activity related to the implementation of the Hanford RBT. Risks in this bin looked at how the identification of waste form requirements might be impacted by decisions made for the overall Hanford site (such as how much of the overall risk budget should be allocated to secondary waste) and decisions associated with other processes (such as changes and uncertainties associated with design of waste treatment facilities). The main need identified for these risks was a technically defendable method to decide what part of the overall risk budget can and should be attributed to secondary waste.

3.1.3.4 Waste Acceptance Criteria

Risks WAC-1, WAC-2 (REG-1) and WAC-3 (REG-2) were binned into the sub-activity on development of final waste acceptance criteria. In addition, the roadmapping team noted that another risk associated with this work is the ability to adequately identify and describe the required accuracy and relevance of technical information for regulatory decisions. These risks focus on the uncertainties associated with translating performance objectives into discrete acceptance criteria and standards that potential wastes forms can be accurately measured and evaluated against. The need to address these risks was a technically defendable method to convert the regulatory requirement (e.g., a drinking water standard) into acceptance criteria that could be measured on the waste form (e.g., a factional annual contaminant release rate).

Label	Level 2 Roadmap	Risk or Uncertainty Group
RR-x	Regulatory Requirements	Regulatory Requirements
WF-PA-x	Regulatory Requirements	Waste Form Development/Performance Assessment
RBT-x	Regulatory Requirements	Risk Budget Tool
WAC-x	Regulatory Requirements	Waste Acceptance Criteria

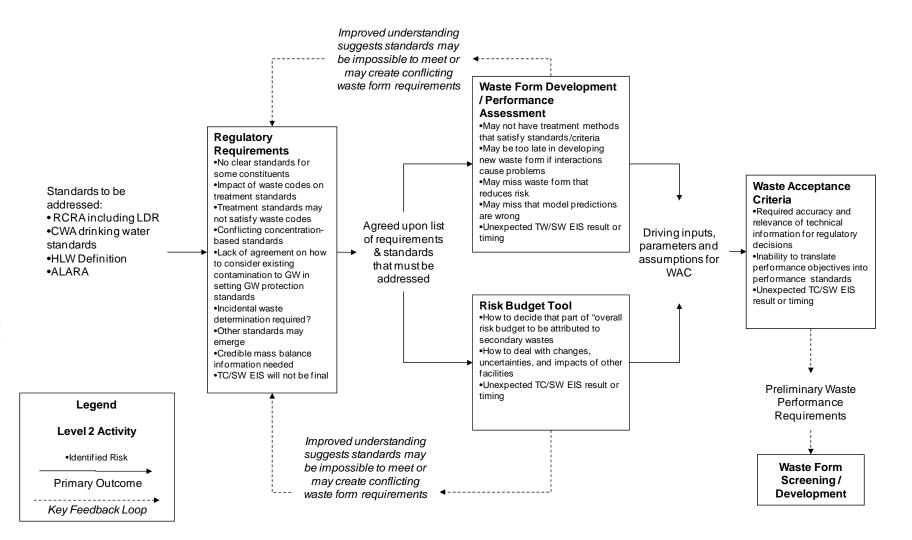


Figure 3.1. Level 2—Regulatory Requirements

3.2 Waste Composition

Several of the risks identified in the secondary waste workshop fell into a broad activity in the roadmap that was given the name of waste composition. As shown in Figure 2.1, this activity starts by defining the inventory of contaminants in the waste tank, determines the changes to the inventory due to retrieval and the primary waste treatment process or processes and ends with a workable range of secondary waste compositions and suitable simulants for testing.

3.2.1 Waste Composition Sub-Activities

The waste composition risks fell into several sub-activities that were refined by the roadmapping team to include the following:

- Defining the inventory of chemical and hazardous constituents in the tank wastes
- Determining the impacts of waste retrieval on the tank inventories
- Determining the impacts of WTP waste treatment on the retrieved wastes
- Determining the impacts of alternative waste treatment (e.g., supplemental treatment, early LAW, etc.) on the retrieved wastes
- Generating simulants that represent the chemical and physical properties of the waste and include suitable surrogates for constituents of concern (COCs).

3.2.2 Waste Composition Sequencing

The roadmapping team arranged the waste composition sub-activities into a logical sequence that allowed for the potential that WTP or alternate waste treatment flowsheet evolution was likely to refine the secondary waste envelope over time. The resulting Waste Composition Level 2 Roadmap is shown in Figure 3.2. This Level 2 roadmap starts with developing an initial understanding of the inventories in the tanks. This is necessary to determine the types and quantities of hazardous contaminants that might be present in the secondary waste and the likely constituents that will make up the majority of the secondary waste chemistry.

The second step in the waste composition sequence is to determine how retrieval might impact the waste streams that are sent to the primary treatment processes. Retrieval operations through both tank sequencing and non-uniform retrievals within a tank can influence the composition of the waste stream at any given time.

The next steps in the waste composition sequence are to determine how the primary and secondary waste treatment processes will impact the waste stream and the resulting secondary wastes. The WTP will be used to treat all the HLW and at least a large fraction of the LAW. This path in the sequencing is fairly clear and will be based on the WTP flowsheet. The other path in the Level 2 roadmap passes through the alternative waste treatment. This path is less well defined and is dependent on selection of supplemental treatment technology, early operation of WTP's LAW facility before WTP's pretreatment facility comes on line, and decisions on recycling effluents from secondary waste treatment back to WTP or tank farms. The risk discussions generally indicated that tank waste inventory and retrieval uncertainties were likely to be secondary effects compared to potential differences in the flowsheet options and the actual performance of the primary waste treatment processes.

The last step in the Waste Composition Level 2 Roadmap is the generation of suitable simulants. The risk discussions indicated that it will be necessary to generate simulants based on existing/near-term knowledge of the secondary waste streams to support early waste form development. However, it is likely that continued flowsheet evolution and additional data from primary waste treatment process testing will improve the understanding of the secondary waste stream composition range and may require updates to the range of waste simulants.

3.2.3 Risks and Needs for Each Waste Composition Sub-Activity

The product of the first 3 days of the roadmap workshop was a group of risks and a set of needs necessary to address each of those risks. Table 3.2 lists the legend for the numbering of the risks identified by the Waste Composition Group and shown in Appendix C. The fourth day of the workshop binned each of the risks into sets of activities that, after proper sequencing, would become the secondary waste roadmap. The following sections summarize the risks and associated needs that were generated and binned into the Waste Composition sub-activities.

3.2.3.1 Define Tank Inventory

The tank inventory (TI) risks TI-1, TI-2, and TI-3 (WC-3) and risk RBT-2, were binned into this subactivity. These risks generally focused on the uncertainties associated with the tank inventories. These uncertainties include the quantity of known COCs and the possibility of other COCs that are present in the tanks that might impact groundwater standards or other risk pathways. The discussions at the roadmap workshop indicated that the estimated inventories of many of the key COCs in the tanks have been refined over time. However, it was generally thought that uncertainties in the primary waste treatment flowsheets had a much larger impact on the secondary waste composition than possible variations in the tank waste inventories. The main needs to address these risks involved a review of the existing data and a cost benefit analysis of the additional sampling and analyses that would be necessary to reduce the inventory uncertainties.

3.2.3.2 Determine Impact of Waste Retrieval

Waste retrieval (WR) risks WR-1 and WR-2 were binned into this sub-activity. These risks generally focused on the uncertainties associated with the impacts of the retrieval method, the sequence on the feed vectors to the primary treatment process, and the possible impacts to the composition of the secondary waste stream. The discussions at the roadmap workshop indicated that the method of retrieval could concentrate specific COCs in either the earlier or later portions of the tank retrieval and that the sequence of retrieval could also impact the feed vector to the primary treatment process. However, it was generally thought that uncertainties in the primary waste treatment flowsheets had a much larger impact on the secondary waste composition than possible variations introduced by differences in waste retrieval operations. The main needs to address these risks involved a review of the existing data and a cost benefit analysis of the additional sampling and analyses that would be necessary to reduce the uncertainties associated with retrieval.

3.2.3.3 Determine Impacts of WTP Waste Treatment

Waste treatment plant (WTP) risks WTP-1a, WTP-1b, and WTP-2 were binned into this sub-activity. These risks generally focused on the uncertainties related to the WTP flowsheet. The current flowsheet involves several assumptions about the effectiveness of the pretreatment, vitrification, and off-gas treatment processes and significant questions about the quantity of sodium that might need to be treated. Many of these assumptions could have a significant impact on the volume of secondary wastes generated and the quantities of COCs that distribute to the secondary wastes. The main needs to address these risks involved a cost-benefit analysis and a review of ongoing WTP studies to determine what additional work might be accomplished to reduce the most significant uncertainties.

3.2.3.4 Determine Impacts of Alternate Waste Treatment

Alternate waste treatment (AWT) risks AWT-1a, AWT-1b, AWT-2a, AWT-2b, and AWT-2c were binned into this sub-activity. These risks generally focused on the uncertainties related to the selection of the alternate waste treatment process and the associated uncertainties in each flowsheet of the selected process. The primary risks involve selection of the supplemental waste treatment technology and uncertainty whether WTP's LAW vitrification facility will begin operations before WTP's pretreatment facility coming on line. The selection of supplemental waste treatment technology and decisions regarding early LAW vitrification have very different impacts on the quantities and compositions of the secondary waste streams. Even after the supplemental waste treatment decision has been made, flowsheet assumptions about the effectiveness of the treatment method exist. Uncertainty also exists regarding the effectiveness of interim pretreatment technologies that would be employed to provide feed to the LAW vitrification facility before the WTP pretreatment facility is operational. Another uncertainty is whether liquid effluents from ETF secondary waste treatment would be recycled to WTP or tank farms. The main needs to address these risks/uncertainties involve early decisions on the supplemental waste treatment technology and/or a secondary waste treatment system that can accommodate a broad range of compositions of potential incoming waste streams.

3.2.3.5 Generate Simulants

Simulant (SIM) risks SIM-1, SIM-2, SIM-3, SIM-4 (WC-2), and SIM-5 (WC-4) were binned into this sub-activity. These risks generally focused on the uncertainties in the compositions of the secondary wastes and how those variations would be addressed with simulants. Uncertainties associated with the applicability of non-radioactive surrogates were also included in the simulant sub-activity. The main needs to address these risks were a set of simulants that addressed the complete range of secondary wastes that are expected from the primary treatment processes (WTP and alternate treatment). The use of non-radioactive surrogates needed a validation plan to verify that the surrogates generated reliable results or were supplemented, where necessary, by radioactive tests with spiked simulants or actual wastes.

Label	Level 2 Roadmap	Risk or Uncertainty Group
TI-x	Waste Composition	Define Tank Inventory
WR-x	Waste Composition	Determine Impacts of Waste Retrieval
WTP-x	Waste Composition	Determine Impacts of WTP Waste Treatment
AWT-x	Waste Composition	Determine Impacts of Alternate Waste
		Treatment
SIM-x	Waste Composition	Generate Simulants

Table 3.2. Secondary Wa	ste Treatment and Disposal	Needs Summary Table	Legend for Appendix C

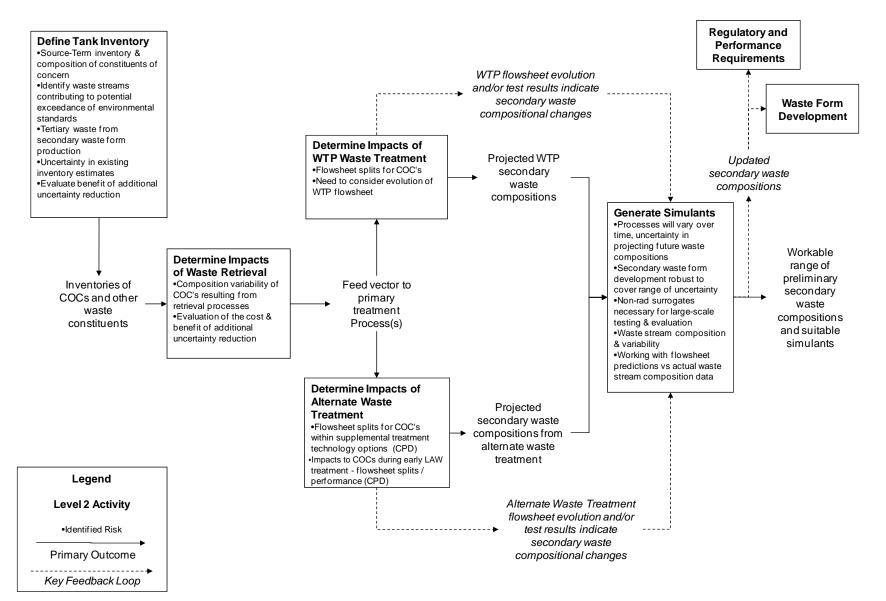


Figure 3.2. Level 2—Waste Composition

3.8

3.3 Preliminary Waste Form Screening

Several of the risks identified in the secondary waste workshop fell into a broad activity in the roadmap that was given the name of preliminary waste form screening. As shown in Figure 2.1 (Over arching Roadmap), this activity starts with the best available understanding of the waste performance requirements and the range of possible secondary waste compositions. The preliminary waste form screening portion of the roadmap uses available information and additional test data that can be quickly collected to reduce the possible secondary waste forms to a short list of candidates that have the highest potential to meet the waste performance requirements.

3.3.1 Waste Form Screening Sub-Activities

The preliminary waste form screening risks fell into three sub-activities that were refined by the roadmapping team to include the following:

- Identifying a comprehensive list of candidate secondary waste forms and any associated secondary waste pretreatment processes
- Developing test methods to quickly and accurately screen potential waste forms
- Developing and conducting the waste form screening/down-selection process that balances all the relevant criteria.

3.3.2 Preliminary Waste Form Screening Sequencing

The roadmapping arranged the preliminary waste form screening sub-activities into a logical sequence that allowed for the potential that the screening activity could be a highly iterative process. The resulting Preliminary Waste Form Screening Level 2 Roadmap is shown in Figure 3.3. This Level 2 roadmap starts with identifying a comprehensive list of candidates. This is an important activity to verify that all the secondary waste forms that might meet the secondary waste performance requirements are considered in the preliminary screening.

Another step in this portion of the roadmap would be to select/develop screening tests that would allow for an effective down-selection of the comprehensive list of candidates. These screening tests need to determine the relative effectiveness of different types of waste forms using short-term tests that have relevance to the release mechanism that is active in the waste from and the anticipated Hanford disposal environment.

The last step in the Preliminary Waste Form Screening Level 2 Roadmap is the waste form screening/down selection. This screening process will take into account the costs and maturity of the different waste forms in addition to the predicted performance. The desired outcome of this screening process is a short list of secondary waste forms that merit further investment. However, this screening process may show that there is not enough useful information from the available screening tests to make a down selection requiring a feedback loop to develop better screening tests. Another possible outcome from the screening/down section process and the overall preliminary waste form screening activity is that the best available performance will not meet performance objectives established for the secondary waste form. This would require a feedback loop to the regulatory and performance activity to look at possible alternatives, such as a reallocation of a greater fraction of the risk budget to the secondary wastes.

3.3.3 Risks and Needs for Each Waste Form Screening Sub-Activity

The product of the first 3 days of the roadmap workshop was a group of risks and a set of needs necessary to address each of those risks. Table 3.3 lists the legend for the numbering of the risks identified by the Waste Form Group and shown in Appendix D. The fourth day of the workshop binned each of the risks into sets of activities that, after proper sequencing, would become the secondary waste roadmap. The following sections summarize the risks and associated needs that were generated and binned into the Preliminary Waste Form Screening sub-activities.

3.3.3.1 Identify Comprehensive List of Candidates

Waste form screening (WFS) risk WFS-6 and waste form development/performance assessment (WF-PA) risks WF-PA-3 and WF-PA-4 were binned into this sub-activity. The roadmapping team added a potential risk that some effective candidates are not included in the starting list. These risks generally focused on the uncertainties associated with making sure that all viable waste forms and potential secondary waste pretreatment options are identified early in the down-selection process so that they can be fairly evaluated. A rigorous process that identifies potential pretreatment options and available waste form is necessary to address these risks.

3.3.3.2 Develop Waste Form Screening Tests

Waste form screening (WFS) risks WFS-1, WFS-2, WFS-3a, WFS-3b, and WFS-7 were binned into this sub-activity. These risks generally focused on the inability to effectively screen the possible waste forms down to a manageable list that merits further investigation. A set of screening tests (i.e., fast and inexpensive) to evaluate the relative performance of the candidate waste forms are needed to address this risk.

3.3.3.3 Conduct Waste Form Screening/Down Selection

Waste form screening (WFS) risks WFS-1, WFS-2, WFS-4, and WFS-5 were binned into this subactivity. These risks generally focused on the difficulties associated with narrowing the potentially large number of options in the absence of verified and consistent information on each option. A process that is capable of taking limited waste form performance data and varying levels of cost and maturity information, and effectively narrowing the list of potential candidates is necessary to address this need.

Label	Level 2 Roadmap	Risk or Uncertainty Group
WFS-x	Preliminary Waste Form	Identify Comprehensive List of Candidates,
	Screening	Develop Waste Form Screening Tests,
		Conduct Waste Form Screening/Down Selection
WF-x	Waste Form Development	Develop Initial Understanding
TM-x	Waste Form Development	Develop Mechanism Testing
WFA-x	Waste Form Development	Generate Refined Understanding of Waste Form Aging
		Release Mechanism
DI-x	Waste Form Development	Generate Refined Understanding of Disposal Interactions
PAM-x	Waste Form Development	PA Modeling
PV-x	Validation	Validation
PDS-x	Process and Design Support	Process and Design Support
DQ-x	Crosscutting	Data Quality
REG-x	Regulatory Requirements	Various
WC-x	Waste Composition	Various
WAC-x	Regulatory	Waste Acceptance Criteria

Table 3.3. Secondary Waste Treatment and Disposal Needs Summary Table Legend for Appendix D

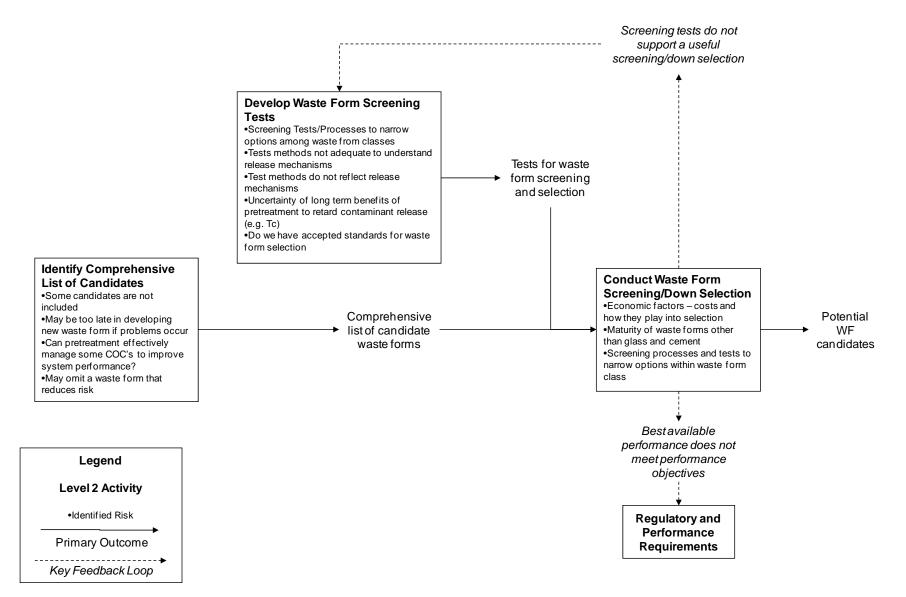


Figure 3.3. Level 2—Preliminary Waste Form Screening

3.4 Waste Form Development

Several of the risks identified in the secondary waste workshop fell into a broad activity in the roadmap that was given the name of waste form development. As shown in Figure 2.1, this activity starts with a group of potential waste form candidates that have passed an initial screening and have potential for supplying the performance to meet requirements for contaminant release rates. The waste form development portion of the roadmap makes an additional investment in one or more candidate waste forms to better understand the characteristics of the waste form that controls contaminant release. This understanding is necessary to generate the main outcome of this activity: a defendable long-term release rate to support a decision for secondary waste disposal.

3.4.1 Waste Form Development Sub-Activities

The waste form development risks fell into several sub-activities that were refined by the roadmapping team to include the following:

- Developing an initial understanding of the actual Hanford disposal environment
- Developing test methods to determine the mechanisms that control contaminant release
- Generating a refined understanding of the release mechanisms that allows defendable extrapolation of waste form performance to PA time frames
- Generating a refined understanding of the waste form interactions with the rest of the disposal system
- Conducting the PA modeling necessary to show that the final secondary waste form results in a compliant disposal operation.

3.4.2 Waste Form Development Sequencing

The roadmapping team arranged the waste form development sub-activities into a logical sequence that allowed for the potential that the waste form development activity could be a highly iterative process. The resulting Waste Form Development Level 2 Roadmap is shown in Figure 3.4. This Level 2 roadmap starts with developing an initial understanding of the disposal environment. This is necessary to focus efforts to determine the dominant waste form/waste form package release mechanisms in the Hanford environment.

Existing release mechanism test methods available for radioactive waste forms may have limited application for determining release mechanisms for current and novel secondary waste forms, so the next step in the roadmap would be to develop tests that could determine the release mechanisms. These test methods would then generate the data necessary to develop a better understanding of contaminant release from the waste form that will clarify what aging characteristics of the waste form are important. This better understanding of the release mechanism may be sufficient to generate defendable contaminant release rates but is more likely to suggest potential waste form improvements and additional aging/release mechanism tests to support defendable long-term release rates.

The data from mechanism testing will also help support the generation of a refined understanding of the waste form interactions with the rest of the disposal site. The improved understanding of disposal site

interactions may be sufficient to alleviate concerns about undesirable interactions but might also suggest waste from modifications or additional testing.

The last step in the Waste Form Development Level 2 Roadmap is the comprehensive performance assessment that ties together the understanding of the waste form release and aging mechanisms and all the waste form interactions with the disposal system to determine how the overall system will perform during the period of interest. Although the comprehensive PA is a necessary final step, the PA or portions of the PA will be run several times during the waste form development sub-activity to gauge progress towards establishing defendable/acceptable contaminant release rates. It is anticipated that early PA runs will point out an insufficient understanding of the contaminant releases and/or interactions that may drive additional test development. Another possible outcome from the comprehensive PA and the overall waste form development activity is that best available performance does not meet objectives established for the secondary waste form. This would require a feedback loop to the regulatory and performance activity to look at possible alternatives, such as a reallocation of a greater fraction of the risk budget to the secondary wastes.

3.4.3 Risks and Needs for Each Waste Form Development Sub-Activity

The product of the first 3 days of the roadmap workshop was a group of risks and a set of needs necessary to address each of those risks. The fourth day of the workshop binned each of the risks into sets of activities that, after proper sequencing, would become the secondary waste roadmap. The following sections summarize the risks and associated needs that were generated and binned into the Waste Form Development sub-activities.

3.4.3.1 Develop Initial Understanding

Waste form (WF) risks WF-1 through WF-4 were binned into this sub-activity. These risks generally focused on uncertainties related to the disposal environment and assumptions on how that environment might change over time. One of the needs necessary to address these risks focused on defining the baseline disposal conditions (chemical/physical/radiological) that might impact specific waste forms. A second major need focused on defining the right balance of reasonable (necessary and sufficient) release scenarios to evaluate.

3.4.3.2 Develop Mechanism Testing

Testing of the waste form release mechanism (TM) risks TM-1 through TM-4 were binned into this subactivity. These risks generally focused on the ability to establish meaningful short-term/accelerated tests that could predict the long-term performance of secondary waste forms. One need necessary to address these risks was the generation of sample preparation and curing protocols that verified that the tested waste forms had the same mineral composition and key chemical and physical properties as the ultimate full-scale waste form. These protocols were likely to be waste form specific. The second need was to generate an accelerated test that 1) takes into account the full range of proposed disposal conditions, 2) changes the waste form only in ways that are representative of disposal environmental changes, and 3) generates information that allows the generation of defendable, long-term degradation and contaminant release performance.

3.4.3.3 Generate Refined Understanding of Release Mechanism

Waste form aging (WFA) risks WFA-1 through WFA-5 were binned into this sub-activity. These risks generally focused on the lack of understanding associated with secondary waste form aging and

degradation and the associated impacts on the release mechanism. Other risks were concerned with the impacts of other aspects of the disposal environment (e.g., radiation, microbial effects) on the waste form performance and the possibility of other non-aqueous release pathways. One of the needs necessary to address these risks was an understanding of how the physical properties of the waste changed over time and how this aging might impact contaminant release rates. Another need is to develop an understanding of how the waste form is impacted by other aspects of the disposal environment to determine what factors might play a significant role in contaminant release and what factors can be dismissed as being insignificant. A final need is to determine if non-aqueous release pathways are significant for any of the contaminants present in the final waste form.

3.4.3.4 Generate Refined Understanding of Waste/Disposal System Interactions

Disposal interaction (DI) risks DI-1 through DI-6 were binned into this sub-activity. These risks generally focused on uncertainties related to how the waste form would interact with other parts of the disposal system. Areas of uncertainty included how co-disposed waste forms would interact, how leachate from the waste form would impact the migration of contaminants beneath the disposal facility, how waste form dimensional changes (expansion/subsidence) might impact surface barriers, how the disposal environment might change the chemical from of contaminants, and how changes to the disposal surface environment, including intruder scenarios, might impact waste form performance.

3.4.3.5 PA Modeling

Performance assessment modeling (PAM) risks PAM-1 through PAM-6 were binned into this subactivity. These risks generally focused on the difficulties associated with generating a technically defensible contaminant release model that includes all credible release scenarios and adequately bounds all associated uncertainties. The model will need to account for waste form aging; chemical/physical/radiological properties that impact COC release mechanisms and performance; and interactions with the disposal environment over time. Needs to address these risks include an understanding of the important factors that impact COC release mechanisms and waste form aging; test methods to help determine the important factors and characterize the expected contaminant release rates over a broad range of disposal conditions; and a technically defensible model of the waste form release in response to the environmental conditions in the context of a PA.

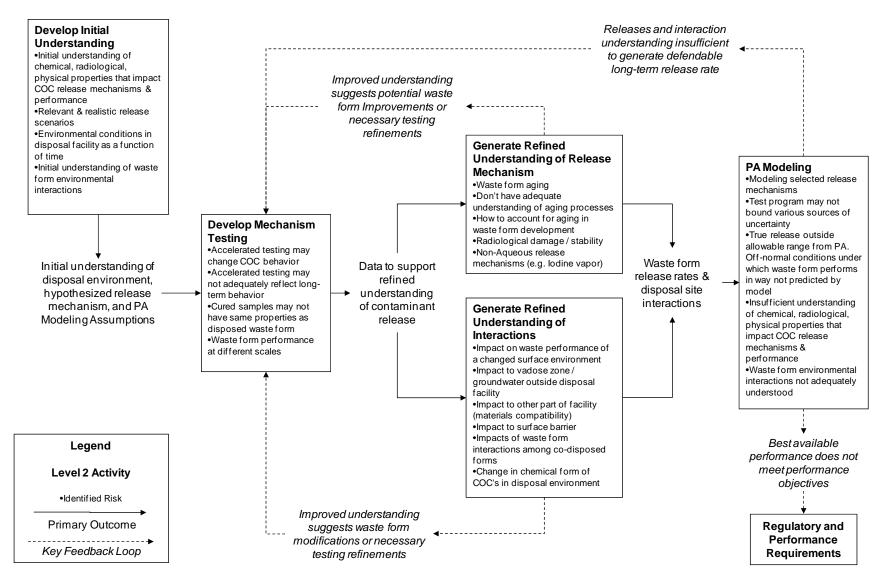


Figure 3.4. Level 2—Waste Form Development

3.5 Validation

Several of the risks identified in the secondary waste workshop fell into a validation activity. As shown in Figure 2.1, this activity starts with the selected waste forms for a defined group of formulations and confirms that the waste forms meets regulatory requirements for waste disposal.

3.5.1 Validation Sub-Activities

The validation portion of the roadmap is highly dependent on the final waste form that is selected. As the number of possible waste forms is narrowed down, the validation activity should be looked at more closely to determine if it should be broken into additional sub-activities. This workshop left the validation as a single activity.

3.5.2 Validation Sequencing

By the time the roadmap has progressed to the validation stage, there should be a high probability that the secondary waste form will perform as designed. However, the roadmapping team allowed for the potential that the validation activity could find a concern with the waste form. This is shown in the Validation Level 2 Roadmap (see Figure 3.5) as a feedback loop that leads to additional waste form development.

3.5.3 Risks and Needs for Validation

Performance Validation (PV) risks PV-1 through PV-4 were binned into the validation activity. These risks generally focused on uncertainties related to the actual performance of the waste form in the actual disposal environment. Uncertainties related to the role of analogues were also binned into this activity. The needs necessary to address these risks included demonstrating waste form performance in simulated disposal environments, monitoring disposal system performance, and assessing natural and man-made analogues to address long-term performance of waste forms.

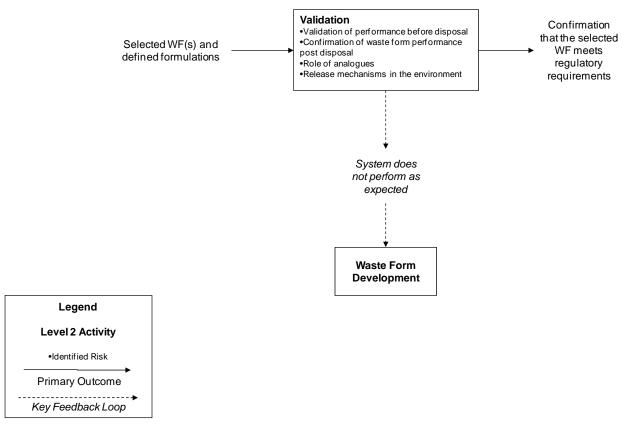


Figure 3.5. Level 2—Validation

3.6 Process and Design Support

Several of the risks identified in the secondary waste workshop fell into a process design support activity. As shown in Figure 2.1, this activity starts with input to the critical decision (CD) process for secondary waste treatment facilities and finishes by supplying reliable process flowsheet input to support a robust facility design. Critical Decisions are part of DOE's management system for the acquisition of capital assets (DOE 2003)

3.6.1 Process and Design Support Sub-Activities

The design support portion of the roadmap was mostly outside of the stated scope of the workshop. However, it was clear that the ability to produce the desired waste form in a repeatable fashion, at the required scale, and at the required throughput needed to be included at a high level in the roadmap. This workshop left design support as a single high-level activity.

3.6.2 Design Support Sequencing

By the time the roadmap has progressed to the stage where plant designs are ready to be finalized, there should be a high probability that the secondary waste can be produced at the required size and at the required throughput. However, the roadmapping team allowed for the potential that the design support activity might identify an unanticipated constraint that would require additional waste form development. This is shown in the Design Support Level 2 Roadmap (see Figure 3.6) as a feedback loop that leads to

additional waste form development. There is also the possibility of a tertiary waste stream that needs to be incorporated into the waste composition activity.

3.6.3 Risks and Needs for Process and Design Support

Process and Design Support (PDS) risks PDS-1 through PDS-5 were binned into the design support activity. These risks generally focused on uncertainties related to the quality assurance/quality control (QA/QC) necessary to verify acceptable waste form production; the physical form of the treated waste and waste form package; and the size and quantity of scale-up testing necessary to verify that the process is ready to implement production. One of the needs necessary to address these risks included the development of an acceptable process window that defined limits for waste components, material additions, and process parameters. Other needs included a definition of the desired final waste form package and pilot-scale fabrication testing to demonstrate the ability to scale up the process.

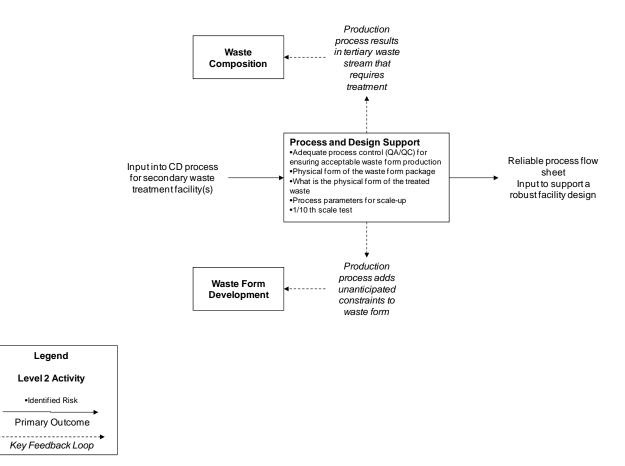


Figure 3.6. Level 2—Process and Design Support

4.0 Program Need Elements to Address Secondary Waste Risks and Uncertainties

The work necessary to address the programmatic, regulatory, and technical risks and uncertainties identified through the Secondary Waste Roadmap Workshop, as summarized in the previous section, can be assembled into several program needs elements.

Programmatic/Regulatory needs include:

- Select and deploy Hanford tank waste supplemental treatment technology
- Provide treatment capability for secondary waste streams from tank waste treatment
- Develop consensus on secondary waste form acceptance.

Technology needs include:

- Define secondary waste composition ranges and uncertainties
- Identify and develop waste forms for secondary waste immobilization and disposal
- Develop test methods to characterize secondary waste form performance.

The latter two technology needs are anticipated at least in part in DOE-EM planning documents, including the Engineering and Technology Roadmap (DOE-EM 2008a) and the Office of Engineering and Technology's Integrated Multi-Year Program Plan (FY2008–FY 2010) (DOE-EM 2008b). The Enhanced Stabilization Technologies strategic initiative identified an activity to develop supplemental treatment processes that consider secondary waste from tank farm and vitrification plant operations at SRS, Hanford, Idaho National Laboratory (INL), and Oak Ridge National Laboratory (ORNL). Similarly, a cross-cutting strategic initiative is identified for Enhanced Long-Term Performance Evaluation and Monitoring to increase the understanding of long-term waste form performance.

Each of the programmatic/regulatory and technology needs is described in the following sections. These need statements provide additional perspective for expanding the scope to address the secondary waste treatment risks and uncertainties for existing EM engineering and technology strategic initiatives.

4.1 Select and Deploy Hanford Tank Waste Supplemental Treatment Technology

DOE's Office of River Protection is considering a number of options to provide additional capacity for immobilizing Hanford's low-activity tank wastes. Supplemental treatment options being considered include building a second LAW vitrification facility and bulk vitrification. Flowsheet analyses of these options show that each has some impact on the quantities of ⁹⁹Tc and ¹²⁹I in the secondary wastes to be disposed of in the IDF. In addition, DOE is considering early operation of the LAW vitrification facility before the pretreatment facility comes on line. Operation of the WTP LAW facility before the pretreatment facility is available to receive recycle streams would result in an increase in the amount of ⁹⁹Tc in the liquid wastes to be treated in ETF from 0.3% to 11% of the starting tank inventory. ORP's tank farm contractor has an ongoing program to provide DOE with the information necessary to resolve the supplemental treatment question. It is outside the scope of the secondary waste roadmapping exercise

to examine this work. It is identified here to emphasize the importance of the decision on the secondary waste treatment.

4.2 Provide Treatment Capability for Secondary Waste Streams from Tank Waste Treatment

Secondary waste streams from treatment of tank waste will be treated and immobilized in ETF with a proposed new solidification treatment unit. There is a lengthy design, procurement, construction, and startup process for this new capability. The new or upgraded facility will need to be operational at least by the time WTP is scheduled to begin hot commissioning—September 2017. If DOE decides to proceed with early operation of WTP's LAW facility, the need date for the secondary waste treatment facility or upgraded ETF could be as early as 2014. Decisions on design configuration of the new or upgraded facility are needed much earlier. Those decisions are dependent on results of waste-form screening, at a minimum. Schedules are needed that tie activities in this road map to key milestones and timelines for the secondary waste treatment facility project timelines.

4.3 Develop Consensus on Secondary Waste Form Acceptance

Secondary wastes will be treated and disposed of within a regulatory framework that addresses federal and state requirements, including DOE disposal requirements for low-level wastes, federal and state requirements for land disposal restrictions, federal drinking water standards, and applicable Hanford dangerous waste permit conditions for WTP, ETF and IDF. DOE and the Washington State Department of Ecology (Ecology) are working together within these regulatory requirements to provide the waste acceptance for a compliant waste form for the treatment and disposal of the secondary wastes. In developing a consistent and comprehensive set of requirements, it may be necessary to address uncertainties, including 1) the impact of waste codes on treatment standards that will be applied to the wastes, 2) the potential that there are not treatment standards or methods that satisfy the codes, 3) the impacts of conflicting standards, and 4) the applicability of other standards, such as CERCLA.

The secondary waste form will need to meet performance requirements with respect to controlling the release of contaminants to the environment. These requirements will be established through the conduct of risk and performance assessments and the application of the RBT to determine the amount of the overall risk to be attributed to the secondary wastes. In developing the performance requirements, it may be necessary to address technical imperatives that may limit the ability of a secondary waste form to meet all regulatory requirements and on the potential for regulatory requirements to constrain waste form evaluation and development in ways that result in sub-optimal results.

The ultimate outcome of this work will be set of consensus waste acceptance criteria that the secondary waste forms must meet for disposal in IDF. The waste acceptance criteria will address prescriptive regulatory requirements and performance requirements that consider the totality of wastes to be disposed of in IDF.

4.4 Define Secondary Waste Composition Ranges and Uncertainties

Chemical composition information, including major constituents and low-concentration COCs in secondary wastes, is needed to support process and waste form development and design and to assess the impact of disposal of the secondary wastes. Before actual WTP operations, the chemical composition of

secondary wastes from WTP must be established based on 1) estimates of the compositions of the tank wastes, 2) estimates of the partitioning of the chemicals through tank retrieval, 3) WTP pretreatment, vitrification, and effluent treatment processes; and 4) flowsheet models of those processes. Work to date indicates that the largest uncertainties in estimating the composition of COCs, including ¹²⁹I, ⁹⁹Tc, ²³⁸U, mercury, chromium, nitrate, and total uranium, are due to uncertainties in the tank inventory of these components and uncertainties associated with options being considered to accelerate the WTP mission completion date. These options include early operation of the WTP LAW facility, enhancing the capacity of the LAW melter through melter and waste-loading improvements, and adding additional treatment capacity via alternate treatment technologies and/or adding a secondary LAW vitrification facility. For example, estimates for one scenario for early operation of the LAW vitrification facility indicate that the lifecycle impact increases the amount of ⁹⁹Tc in the liquid wastes treated in ETF from 0.3% to 11% of the starting technetium tank inventory.

Work is needed to evaluate the uncertainties associated with the tank inventories and treatment process options and parameters to understand the ranges and uncertainties in the estimated compositions of the secondary wastes to be disposed of in IDF. The results of the evaluation will provide a determination of if and where additional sampling and analyses, testing with real waste or simulants, and/or process (kinetic) and thermodynamic modeling are needed to reduce the uncertainties to acceptable levels to support process and flowsheet decisions and to support disposal system risk assessments. The sampling and analyses, testing, and modeling would be performed where indicated.

Based on the estimated range of secondary waste compositions, chemical and physical simulants must be developed to support secondary waste form development. The simulants must be robust enough to cover the range of uncertainties, potential treatment process configurations, and operating scenarios. The simulants must anticipate testing at various scales and include radioactive and non-radioactive surrogates for ¹²⁹I and ⁹⁹Tc in particular. As the waste treatment flowsheets mature, the simulants may require updates should the waste stream compositions change. The use of simulants and non-radioactive surrogates surrogates requires validation with spiked simulants and/or actual wastes to add confidence in the results with non-radioactive simulants.

The outcomes of this work will directly support decisions on waste treatment flowsheet options, secondary waste form development, secondary waste treatment facility decisions, and disposal system risk assessments.

4.5 Identify and Develop Waste Forms for Secondary Waste Immobilization and Disposal

One or more waste forms are needed to immobilize and dispose of secondary wastes from the treatment of Hanford tank wastes. The waste form(s) will be expected to 1) have properties that do not compromise the design and performance of the IDF and 2) contain contaminants in the secondary wastes to meet environmental standards. In particular, the waste form(s) will need to be effective in controlling the release of ⁹⁹Tc and ¹²⁹I, which are projected to be the largest contributors to the long-term impacts of the secondary waste disposal. Development of the waste form will include defining the processes for preparing the waste form, packaging the waste form, and transporting the packaged waste form to the IDF. Because of the volatility of technetium and iodine in thermal processes, it is expected that the immobilization process will be at relatively low temperatures to avoid the generation of tertiary wastes

requiring still further treatment and disposal. A technology maturation plan (DOE-EM 2008c) will be used to guide the secondary waste form(s) development.

A multi-step process will be used to develop the secondary waste form. The first step is to identify candidate waste forms and screen those waste forms, leading to the selection of one or more candidates for further development. The initial search for candidates needs to be comprehensive and needs to consider flowsheet options that would effectively manage the COCs before reaching the secondary waste treatment facility. Screening tests for the waste forms need to recognize that current standardized tests for glass and cement waste forms may not be appropriate for the candidate waste forms and may not reveal the true waste form performance. As such, the screening testing and indeed the entire waste form development process needs to be conducted in parallel and with full communication with the test method-development activity described below. Based on the results of the screening tests and considerations of economic and regulatory factors, one or more candidate waste forms will be selected for further development.

Waste form development will focus on improving the performance of the selected secondary waste forms. This will include improvements to the waste loading, processing rates, tertiary waste minimization, and contaminant release rates. This may include testing of sequestering agents to further reduce the mobility of key contaminants. Any such sequestering agents will need to be tested to determine long-term effectiveness of that sequestering agent in the disposal system. The immobilization process itself will need to be tested to develop a reliable process flowsheet and to provide information to support a robust facility design. This will require some process testing in at least tenth scale and will need to include the waste form packaging.

An important aspect of waste form development is examining the long-term performance of the waste form to support risk and performance assessments. This will require focused testing to understand the chemical, radiological, and physical properties that impact the contaminant release mechanisms and waste form performance. The testing will need to reveal the release rates of the major waste-form components as well as for the key contaminants over time, how those release rates and the waste form performance change as the waste form ages in the disposal facility, and how the waste form and its contaminants interact with the disposal environment, including any co-disposed wastes. Ultimately, models of the waste form performance and contaminant release are needed for the risk and performance assessment calculations. It is expected that the waste form development and risk and performance assessment activities will be conducted in an iterative process in which the initial understanding of the waste form behavior will be examined via risk assessment analyses. Also, the waste form performance and the understanding of that performance will be improved as necessary until the projected impacts and uncertainties in those projected impacts are at acceptable levels. The waste form performance will be validated with a demonstration in a disposal-system environment and should include the appropriate scale, accelerated testing, and disposal conditions. An assessment of natural and man-made analogues and other disposed waste may be used to reduce the uncertainty in waste form selection and estimated performance of the waste form. ASTM International has provided guidance (C-1174) for predicting the long-term behavior of waste forms for radioactive waste disposal that outlines this approach in greater detail.

The ultimate outcome of the waste form development is a robust waste form that meets waste-acceptance criteria for the disposal facility, is cost effective from a materials and facility perspective, and is

protective of workers, the public, and the environment. The development effort will also provide the models of long-term waste form performance and contaminant release and supporting data for the risk assessment and performance assessments to estimate the impacts of the secondary waste disposal.

4.6 Develop Test Methods for Secondary Waste Form Characterization

Waste forms for treating and immobilizing secondary wastes will be required to meet performance requirements to protect workers, the public, and the environment. Typically, these requirements address properties of the waste form such that the waste form does not compromise the design and performance of the disposal system and that the contaminants are adequately contained such that environmental standards are not broached. These requirements typically include performance standards with respect to chemical durability and release rates of the contaminants. For glass waste forms developed for high-level and low-level radioactive wastes, test methods such as the product consistency test (ASTM C 1285) and the vapor hydration test have been developed to characterize glass waste forms. The ANS/ANSI 16.1 leachability index test and ASTM Accelerated Leach Test (ALT) (ASTM C 1308) are frequently used for cementitious waste forms. Recent testing of low-temperature waste forms for secondary waste immobilization indicates that these test methods may not be applicable to other classes of waste forms.

A test method development program is needed to provide the tools for evaluating waste form performance. Initially, test methods are needed to support the selection of a waste form(s) from a number of candidates for the immobilization of secondary wastes. As the selected waste form is developed, new test methods may be needed to aid in showing improvements in the waste form and to provide an understanding of the release rates and mechanisms to support risk and performance assessments. These risk and performance assessments also require understanding of how the waste form performance may change over time, so test methods are needed to address waste form aging.

Screening tests are needed to objectively compare the candidates during waste form evaluation and selection when a number of waste form classes are being considered for secondary waste immobilization. At this early stage, there will be an absence of verified and consistent information on the waste form release mechanisms.

Once a waste form(s) is selected, testing will continue as the waste form is further developed to improve performance, increase waste loading, optimize processing rates, and demonstrate production at some scale. Short-term screening tests will be needed to aid the development decisions. At this stage, the test methods need to discern improvements in the waste form that will translate to improvements in the waste form in the disposal environment. As such, the screening test methods will need to reflect some understanding of the release mechanisms and long-term performance. The test methods may be specific to a specific class of waste forms. Therefore, if multiple classes of waste forms are being developed, several different test methods may be required.

At this point, it may be appropriate to consider the screening test for a consensus standard, perhaps for use as a component of the secondary waste-acceptance criteria. This will require intra- and inter-laboratory testing, technical reviews, and documentation.

Finally, test methods will be needed to provide the longer term waste form performance information needed for disposal system risk and performance assessments. This will require test methods to provide

an understanding of the release mechanisms of the waste form in the disposal environment. The test methods will need to provide information on waste form aging over the longer disposal periods. Accelerated testing may be considered but must not change contaminant release behavior/mechanism and will require validation in the short term and disposal system monitoring over the longer term. Testing of natural and manmade analogues will support the test method validation. The test methods may provide specific waste form properties used in models of waste form performance based on a more fundamental understanding of the contaminant release mechanisms. Scenario-specific tests may be required for certain disposal system and environmental conditions.

The outcome of this work is a suite of tests for determining waste form performance. The screening tests will provide a means of objectively comparing waste form candidates such that the most promising candidates move forward for further development; however, equally promising but less mature candidates are not eliminated from consideration. The test methods will also provide the necessary information on contaminant release mechanisms and long-term performance in the disposal environment to provide the technical basis for risk and performance assessments of the waste form in the disposal site. Ultimately, the test methods will provide confidence in the path selected for treating, immobilizing, and disposing of the secondary wastes.

5.0 References

American National Standards Institute/American Nuclear Society (ANSI/ANS). 1986. American National Standard Measurement of the Leachability of Solidified Low Level Radioactive Waste by Short Term Procedure. ANSI/ANS 16.1, Washington D.C.

ASTM International. 2007. Standard Practice for Prediction of the Long-Term Behavior of Materials, Including Waste Forms, Used in Engineered Barrier Systems (EBS) for Geological Disposal of High-Level Radioactive Waste. ASTM C-1174, West Conshohocken, PA

ASTM International. 2008. *Standard Test Methods for Determining Chemical Durability of Nuclear, Hazardous, and Mixed Waste Glasses: The Product Consistency Test (PCT)*. ASTM C-1285, West Conshohocken, PA.

ASTM International. 2008. Standard Test Method for Accelerated Leach Test for Diffusive Releases from Solidified Waste and a Computer Program to Model Diffusive Fractional Leaching from Cylindrical Waste Forms. ASTM C-1308, West Conshohocken, PA.

Crawford TW. 2008. Secondary Waste Strategy for Early Low Activity Waste Treatment. RPP-RPT-37924 Rev. 0, CH2MHill, Richland, Washington.

U.S. Department of Energy. 1999. *Radioactive Waste Management Manual*, DOE M 435.1-1, July 1999, Washington D.C.

U.S. Department of Energy. 2003. *Project Management for the Acquisition of Capital Assets*, DOE M 413.3-1, March 2003, Washington D.C.

U.S. Department of Energy, Office of Environmental Management (DOE-EM). 2000. *Applying Science and Technology Roadmapping in Environmental Management*, Draft, Washington, D.C.

U.S. Department of Energy, Office of Environmental Management (DOE-EM). 2008a. *Engineering and Technology Roadmap, Reducing Technical Risk and Uncertainty in the EM Program*, March 2008, Washington D.C.

U.S. Department of Energy, Office of Environmental Management (DOE-EM). 2008b. *Integrated Multi-Year Program Plan (FY 2008 – FY 2010)*, March 2008, Washington D.C.

U.S. Department of Energy, Office of Environmental Management (DOE-EM). 2008c. *Technology Readiness Assessment (TRA)/Technology Maturation Plan (TMP) Process Guide*, March 2008, Washington D.C.

Appendix A

Secondary Waste Roadmap Workshop Agenda

Appendix A Secondary Waste Roadmap Workshop Agenda

Secondary Waste Roadmap Meeting July 21-23, 2008 Agenda

Location:

The Signature Center 451 Hills Street Richland, WA

Monday -- July 21, 2008

8:00	Welcome and Perspective (30 minutes)
	Ben Harp, Ed Fredenburg, and Moses Jaraysi will welcome participants and offer their
	perspectives on the goal and objectives for the meeting
8:30	Meeting Format and Guidelines (10 minutes)
	Elizabeth McManus will review the meeting format and proposed ground rules.
8:40	Background Information (20 minutes)
	Jim Honeyman will discuss the tank inventory and WTP flowsheet, including:
	• Options (early LAW, supplemental treatment, others)
	• WTP and Supp. Treat flowsheet and Tc, I, other contaminant paths
	• Secondary waste sources, compositions, inventories (liquid and solid)
	• Secondary waste treatment and disposal paths (liquids and solids)
9:00	Background Information – Continued (30 minutes)
	Kristi Lueck will discuss ETF liquid effluent treatment options and Joe Westsik will
	discuss secondary waste immobilization options including low-temperature
	immobilization study and steam reforming.
9:30	Background Information – Continued (20 minutes)
	Moses Jaraysi and Fred Mann will discuss IDF risk assessment including key
	contributors to environmental and health risks and treatment standards, permit
	conditions, and DOE orders.
10:00	Break (15 minutes)
10:15	Waste Composition (1 hour 45 minutes)
	Jim Honeyman and Gary Smith will lead a discussion of waste composition issues
	including:

- Tank inventory
- LAW treatment options
- Tc and I path through WTP and Supplemental Treatment flowsheets

12:00 Lunch (45 minutes)

12:45 Waste Composition (3 hours) Glenn Walkley Conference Room at Energy Northwest Building Jim Honeyman and Gary Smith will lead a discussion of waste composition issues including: Tc and I path through WTP and

- Supplemental Treatment flowsheets (continued)
- Tc and I surrogates

• Secondary waste simulants The group will take a 10 minute break during this time

Regulatory Drivers (3 hours) Signature Center Conference Room *Moses Jaraysi will lead the group in a*

discussion of

- Land disposal restrictions & drinking water standards
- WTP and ETF Permit Conditions and DOE Orders
- Waste form performance
- Waste form characteristics

The group will take a 10 minute break during this time

4:00 Day 1 Summaries (30 minutes) Each group will give a 15 minute summary of their progress.

4:30 Adjourn for the Day

The Advisory Panel will meet for dinner at the end of the day.

Tuesday -- July 22, 2008 Signature Center Conference Room

8:00	Waste Form Introductions, Approach, Roadmap Topics (10 minutes)
8:10	Waste Form – Additional Background Information Larry Bagaasen and Fred Mann will provide additional background information regarding waste forms and waste form performance.
9:00	 Waste Form (3 Hours) Building on the outcomes from the waste composition and regulatory drivers discussions of Day 1, Larry Bagaasen will lead the group in a discussion of waste form issues including: Waste form selection Contaminant release mechanisms Testing methodologies to determine waste form performance Demonstration, verification, and monitoring to validate waste form performance Waste form component interactions with disposal system and vadose zone Data and modeling requirements for assessing long-term performance The group will take a 15 minute break during this time
12:00	Lunch (60 minutes)
1:00	 Waste Form (3 Hours) Continue discussion of waste form issues including: Waste form selection Contaminant release mechanisms Testing methodologies to determine waste form performance Demonstration, verification, and monitoring to validate waste form performance Waste form component interactions with disposal system and vadose zone Date and modeling requirements for assessing long-term performance The group will take a 15 minute break during this time
4:15	Day 2 Summary (15 minutes) The waste form group will give a 15 minute summary of their progress.
4:30	Adjourn for the Day

The Advisory Panel will meet for dinner at the end of the day.

Wednesday, July 23, 2008 Signature Center Conference Room

8:00	Waste Form (4 Hours)
	Continue discussion of waste form issues including:
	Waste form selection
	Contaminant release mechanisms
	• Testing methodologies to determine waste form performance
	• Demonstration, verification, and monitoring to validate waste form performance
	• Waste form component interactions with disposal system and vadose zone
	• Date and modeling requirements for assessing long-term performance
	The group will take a 15 minute break during this time
12:00	Lunch (60 minutes)
1:00	Waste Form (3 Hours) <i>Continue discussion of waste form issues including:</i>
	Waste form selection
	Contaminant release mechanisms
	• Testing methodologies to determine waste form performance
	• Demonstration, verification, and monitoring to validate waste form performance
	• Waste form component interactions with disposal system and vadose zone
	• Date and modeling requirements for assessing long-term performance
	The group will take a 15 minute break during this time
4:00	Day 2 Summary (15 minutes)
	The waste form group will give a 15 minute summary of their progress.
4:15	Meeting Closing and Next Steps (15 minutes)
4:30	Adjourn

The Advisory committee will meet from 8:00 to 4:30 on Thursday, July 24, 2008 and 8:00 to 11:30 on Friday, July 25 to synthesize the results of the meeting into the roadmap.

Appendix B

Secondary Waste Treatment and Disposal Needs Summary— Regulatory Drivers

Appendix B Secondary Waste Treatment and Disposal Needs Summary—Regulatory Drivers

					Key Inputs/	
Label	Group	Element	Risk or Uncertainty	Need Description	Predecessors	Outcome
RR-1	Regulatory Drivers	Waste codes	Impact of waste codes on treatment standards that will be applied to Secondary wastes (listed [known], characteristic [new point of generation (POG)], State criteria [new POG])	Need to agree the waste codes that will be designated.	Acceptable process knowledge (i.e., contaminant concentration and generating source) per waste acceptance criteria (WAC)	Establish r for demons compliance disposal re treatment s
RR-2	Regulatory Drivers	Treatment standards or methods	May not know if there are treatment standards/ methods	The WTP Permit Condition III.10.C.2.n.ii	Expected performance, cost, and maturity (TRA) ^a	Shortened waste form
			that satisfy codes	Need to identify what [LDR] treatment standards or methods go with the waste codes	Best available WAC and baseline composition info	
					Extent of stakeholder/ regulator acceptance	
					Objective decision criteria	
RR-3	Regulatory Drivers	Application of Atomic Energy Agency/Resource	Impacts from conflicting standards	Need to determine path forward if State and Federal disagree [] standards	Need input from DOE	Need input
		Conservation and		DOE needs to apply AEA and Ecology		
		Recovery Act		needs to apply Hazardous Waste		
		(AEA/RCRA)		Management Act and reach agreement on treatment and disposal.		
RR-4	Regulatory	Concentration Limit	Conflicting	Need to determine how to		
	Drivers	Conversion	concentration standards	concentration limit in groundwater (GW) (State method vs. NRC/DOE method)		
RR-5	Parking Lot List	Application of RCRA/ Comprehensive Environmental Response, Compensation, and Liability Act	Uncertainty of any existing contamination on application (allocation) of groundwater standards to IDF.	Groundwater may have existing contamination from ongoing Hanford operations. To what extent should this contamination be considered in allocating groundwater standards to IDF?	Need input from DOE	Need input
		(CERCLA)		Public perception issue		

nes/ Successors

regulatory basis onstrating nce with land restriction (LDR) t standards

ed list of candidate rms

put from DOE

put from DOE

⁽a) U.S. Department of Energy, Office of Environmental Management (DOE-EM). 2008. Technology Readiness Assessment (TRA)/Technology Maturation Plan (TMP) Process Guide, March 2008, Washington D.C.

					Key Inputs/	
Label	Group	Element	Risk or Uncertainty	Need Description	Predecessors	Outcomes/ Su
RR-6	Regulatory	Waste determination	Will a waste incidental	Determine if a waste incidental		
	Drivers		determination be	determination will be required by DOE		
			required?	HQ. Identify Secondary Waste waste		
				form classification.		
				Need DOE input		
RR-7	Regulatory			Credible mass balance information for		
	Drivers			secondary wastes is needed to		
				determine testing requirements and designation		
RR-8	Regulatory			Need to complete tank closure EIS so		
	Drivers			that a consistent use of data/models can		
	To Waste			be used for PAs		
	Form Group					
	- Modeling					
WF-PA-1	Regulatory	Treatment methods	May not have	Identify those treatment methods that		
	Drivers		treatment methods that	lead to meeting the numeric standards		
			satisfy standards	(and mitigate releases)		
WF-PA-2	Regulatory	Alternative	May not have a	Identify alternative treatment methods		
	Drivers	treatment methods	treatment method that	available if already using LDR best		
			would satisfy	demonstrated available technology		
	D 1/		acceptance criteria	(BDAT)?		
WF-PA-3	Regulatory	New waste forms	May be too late in	Identify interactions from mixed waste constituents \rightarrow new waste forms would		
	Drivers		developing a new waste form if	need to be identified		
			interactions cause	need to be identified		
			problems			
WF-PA-4	Regulatory	Treatment variance	May omit a waste form	May omit a waste form that performs		
	Drivers		that reduces risk	particularly well in addressing a		
				primary concern, e.g. Tc because it		
				may have a problem with another		
				contaminant e.g. Hg, or property. Need		
				to consider additional treatment for		
				secondary concern before discarding		
				waste form option.		
				Need to know when to consider a		
				treatment variance when a waste form		
				is good for reducing risk but does not		
				meet numeric treatment standard		

mes/ Successors

Label	Group	Element	Risk or Uncertainty	Need Description	Key Inputs/ Predecessors	Outcomes/ Su
WF-PA-5	Regulatory Drivers	Models	May miss that model predictions are wrong—however, we may miss something important over 10,000 years if looking at short-term information	Need to define (e.g., via monitoring) when model predictions are wrong and what needs to be done when they are (e.g., new models) (This may fall under the waste form group PA & contaminant release mechanisms)		
RBT-1	Regulatory Drivers			How to decide or define that part of the "overall risk budget" can/should be attributed to the Secondary Wastes and how to deal with changes and uncertainties and impacts from other facilities		
RBT-2	Regulatory Drivers	Environmental standards? Receptor risk Radionuclide Drinking Water Standards	Identify waste streams contributing to potential exceedance of environmental standards	The WTP Permit Condition III.10.C.2.n.iii - Identify those wastes [contaminants?] that might cause or significantly contribute to exceedance of other environmental standards (GW) This is specific to exceeding gross beta 1 pCi/L for Iodine129, and 900 pCi/L for Tc99, and 4mrem critical organ dose (cumulative) Need to identify and characterize waste steam(s) and their constituent(s) which, following treatment and disposal in IDF, may contribute to, in whole or part, to exceedance of groundwater radionuclide standards. Add text from permit to main text	Waste codes Treatment Standards or methods Treatment methods	Will be able to in the risk budgetin Provides guidand identifying treath technologies for radionuclides
WAC-1	Regulatory Drivers	Performance standards	No understanding on required accuracy and relevance of technical information for regulatory decisions. Inability to translate performance objectives into waste form performance standards	Identify what it means (e.g., measurements, estimates, etc.) to perform to the appropriate standard for Secondary Waste forms and what is the required confidence? Determine confidence level that is needed for adequate technical data for the PA. How to establish numeric comparison values for PA?	Receptor, fate/transport pathway (IDF), regulatory inputs (e.g., same as for glass?)	Response action allows Ecology/I

nes/ Successors

able to implement budgeting tool.

s guidance for ing treatment ogies for key clides

e action that cology/Energy to

Appendix C

Secondary Waste Treatment and Disposal Needs Summary— Waste Composition

Appendix C Secondary Waste Treatment and Disposal Needs Summary—Waste Composition

			Risk or		Key	
Label	Group	Element	Uncertainty	Need Description	Inputs/Predecessors	Outcomes/Suc
TI-1	Waste Composition	Tank Inventory	Source Term Inventory and Composition of constituents of concern	Evaluation of existing data and uncertainty within the context of secondary waste formulation and long term disposal assessment. Specifically address: -understanding Risk & Consequences -Consider SRS & other Data	-current best basis inventory (BBI) - Hanford Defined Waste (HDW) model rev. 5. -data from SRS regarding form and speciation of COCs	An Understandii range of uncerta COC inventory estimates, the ex split between so and insoluble ph
TI-2	Waste Composition	Tank Inventory	Source Term Inventory and Composition of constituents of concern	Evaluation of the cost and benefits for additional uncertainty reduction	Understanding of COCs important to secondary waste disposal; the costs of various secondary waste treatment options so that cost/uncertainty comparisons can be made	A prioritized pla targeted samplir laboratory testin real and simulat wastes, any addi thermodynamic process modelin
WR-1	Waste Composition	Impacts to inventory and chemistry	Compositional variability of COCs resulting from retrieval processes	Evaluate partition function during retrieval and the resultant compositional uncertainties (COCs) -retrieval technology specific -chemistry changes of COCs and prediction of phase changes	-BBI -Range of retrieval technologies	An understandir chemical and ph changes occurrin COCs during the retrieval and fee staging processe an understanding range of uncerta
WR-2	Waste Composition	Impacts to inventory and chemistry	Evaluation of the cost and benefit of additional uncertainty reduction	Determine if additional sampling and characterization of wastes during retrieval and waste transfer is warranted; or if laboratory testing supplemented with process modeling is adequate	-BBI -previous evaluation	A prioritized pla looking at target sampling during retrieval process laboratory testin real and simulat wastes, and need process modelin

uccessors

nding of the ertainty in ry expected soluble

phases

plan for bling, sting with lated dditional hic or sling

ding of the physical rring to the the feed sses; and ling of the ertainties plan geted ing the ess, sting with lated eeded

ling

			Risk or		Key	
Label	Group	Element	Uncertainty	Need Description	Inputs/Predecessors	Outcomes/Successors
WTP-1a	Waste Composition	WTP	Flowsheet 'splits' for COCs	Evaluation of the existing COC partition function data and its uncertainty in the context of secondary waste disposal	-WTP flowsheet models -WTP research and technology (R&T) data for COC performance -identification of primary drivers for secondary waste disposal -lifecycle Hanford Tank Waste Operations Simulator (HTWOS) model	
WTP-1b	Waste Composition			Evaluate the cost & benefit of additional uncertainty reduction - caustic scrubber - demonstration performance of LAW recycle to Pretreatment		Determination that additional testing with real waste or simulants are required; additional process and thermodynamic modeling is adequate
WTP-2	Waste Composition	Waste treatment flowsheet	Need to consider evolution of the WTP flowsheet	As ORP resolves sodium management issues, the secondary waste composition may change	ORP sodium management plan	Adequate margin in the design and selection of the secondary waste form
AWT-1a	Waste Composition	Supplemental Treatment	Flowsheet splits for COCs within supplemental treatment technology options	Supplemental treatment technology decision (note: likely that secondary waste decisions will be made before supplemental treatment technology decision)		
AWT-1b	Waste Composition			Design of secondary waste system should consider (accommodate) potential for added capacity and flexibility	Supplemental treatment technology options Flowsheets for likely deployment scenarios	Provide to secondary waste treatment system range of estimates for compositions, volumes, and schedules
AWT-2a	Waste Composition	Early LAW	Impacts to COCs during waste treatment-flowsheet splits/performance	Decision on early LAW – impacts the waste treatment system configuration and performance		Reflect Early LAW in option evaluation until decision is made
AWT-2b	Waste Composition			Evaluate if improved estimates of COC performance in waste treatment facilities during early LAW is needed for uncertainty reduction	-Understanding of flexibility of secondary waste treatment options -flowsheet models for WTP, ETF when supporting early LAW	A determination if additional testing or modeling is necessary to make decisions regarding secondary waste management during early LAW operations

			Risk or		Key	
Label	Group	Element	Uncertainty	Need Description	Inputs/Predecessors	Outcomes/Success
AWT-2c	Waste Composition			How does technology selected for early LAW pretreatment impact balance of treatment mission and secondary waste management strategy	-Early LAW flowsheet -interim pretreatment technology options -feed selection (specific tanks)	Determination if additional testing and modeling is required
SIM-1	Waste Composition	Secondary Waste Simulants and surrogates	Secondary waste form development robust enough to cover range of uncertainty	Develop a reasonable range of secondary waste simulants for secondary waste form development	Flowsheet and uncertainty work from tank inventory, WTP and supplemental treatment tasks above	Simulants that cover range of potential technologies and configurations of the waste treatment syste
SIM-2	Waste Composition	Secondary Waste Simulants and surrogates	Processes will vary over time. Uncertainty in projecting future waste compositions	Need to address uncertainties and process variability (notes from yellow chart)	Results of uncertainty and variability analyses from waste Inventory and waste treatment tasks	Process variability an uncertainty addressed secondary waste syste design and waste forr development
SIM-3	Waste Composition	Secondary Waste Simulants and surrogates	Non radioactive Surrogates are necessary for large scale testing and evaluation	Surrogates do not mimic radioactive waste for all purposes	If surrogates are used, a validation plan, including testing with real wastes is required. Make sure that tests are designed to answer specific questions. Not possible to simulate everything for all purposes in a single surrogate test	Adequate design mar for secondary waste system and waste for

ı if ting and/or equired

at cover the ntial and s of the ent system bility and ddressed in ste system aste form

ign margin waste aste form.

Appendix D

Secondary Waste Treatment and Disposal Needs Summary— Waste Form

Appendix D Secondary Waste Treatment and Disposal Needs Summary—Waste Form

Label	Group	Element	Risk or Uncertainty	Need Description	Key Inputs/Predecessors	Outcomes/Suc
WFS-1	Waste Form	Waste Form Evaluation and Selection	Level of maturation for forms other than glass and cement. Do we have accepted standards for selection or will round robin testing be required?	Way of comparing apples and oranges and deciding how to compare on a level playing field. A way to verify objectivity in the evaluation and not eliminate waste forms that might be promising just b/c they're less mature. Need a set of tests (ideally consensus standards) or process to evaluate and compare the performance of a specific class of waste forms against each active release mechanism	Development timeframes to what level of maturity Cost to develop Expected performance, cost, and maturity	Objective compa
WFS-2	Waste Form	Waste Form Evaluation and Selection	What screening processes, tests, etc. can be applied to narrow options?	Need a way to narrow large number among and within waste form options under consideration in absence of verified and consistent information on waste form release mechanisms and/or processes. "Early" process to narrow potential waste form options	Expected performance, cost, and maturity (TRA) ^a Best available WAC and baseline composition info Extent of stakeholder/ regulator acceptance	Shortened list of candidate waste
				Need an iterative process	Objective decision criteria	
WFS-3a	Waste Form	Contaminant Release	Test methods are not adequate to understand the release mechanisms	Need appropriate test methods Need to know what kind of certainty (how much) the test methods provide	 List of the COCs Disposal environment PA scenarios Potential release mechanisms Current proposed test methods 	Confidence that y understand the re- mechanism Confidence that y accounting for ag Information to su the test methods change them)

uccessors

parison

of te forms

at you e release

at you are r aging

support ds (or

^a U.S. Department of Energy, Office of Environmental Management (DOE-EM). 2008. Technology Readiness Assessment (TRA)/Technology Maturation Plan (TMP) Process Guide, March 2008, Washington D.C.

T - 1 - 1	C		Risk or		Key	0
Label WFS-3b	Group Waste	Element	Uncertainty Test methods are not	Need Description Need consensus from wide range of	Inputs/Predecessors Current proposed test	Outcomes/Suc Identification of
	Form		adequate to reflect the release mechanisms or rates	stakeholders that the test methods will be satisfactory	methods Results of previous row	to develop a nev method (possibl
			of release (this means: your test might not accurately represent the mechanism or	Need a test method(s) (maybe accelerated) that is a reasonable stand in for long-term performance ^(a)	Results of previous fow	Ability to screer waste form perfe as a function of scenarios
			mechanisms)			Short-term test t be used to set in quantitative was limits consistent scenarios but pe final PA outcom
WFS-4	Waste Form	Waste Form Evaluation and	Economic factors— costs and how they	Method for cost comparison	prelim design waste loadings	comparable cost estimates for alte
		Selection	play into selection	Reasonable and defensible set of cost estimates that you can compare between for alternatives (including design, development, implementation/processing and	materials material balance/flowsheet volume special containers	
WFS-5	Waste	Waste Form	What screening	disposal) Interim test program and methods for	Expected performance,	
	Form	Evaluation and Selection	processes, tests, etc. can be applied to	waste form development in advance of PA requirements (product	cost, and maturity	
			narrow options within waste form class?	consistency test [PCT] vs. single-pass flow through [SPFT] as an example for glass)	Best available WAC and baseline composition info	
					Extent of stakeholder/ regulator acceptance	
					Objective decision criteria	
WFS-6	Waste Form	Waste Form Development	Can pretreatment effectively manage some COCs or to improve system	Need to know if proposed waste form can effectively contain all COC or would a pretreatment step be more effective/cost-effective (e.g.,	Preliminary waste form performance data (e.g., leaching)	Cost/benefit ana various treatmer options
			performance	pretreatment to destroy nitrates, or reduce Tc)	Preliminary waste form data on waste loading improvements	Performance and loading data
				Need to know if pretreatment would generate a tertiary waste stream	Data on costs/benefits	

of a need ew test ibly)

en or rank rformance of aging

t that can interim aste form ent with PA pending omes ost alternatives

analysis of nent train

and waste

⁽a) Types of tests: set of test to understand the mechanism, set of test to represent performance, set of tests to derive rate constants/rate data; set of accelerated tests to mimic long-term aging and system performance

			Risk or		Key	
Label	Group	Element	Uncertainty	Need Description	Inputs/Predecessors	Outcomes/Successo
WFS-7	Waste Form	Waste Form Development	Uncertainty of long- term benefits of pretreatment to retard contaminant release (e.g. Tc)	Need to understand fundamental, long-term interactions between pre- treated COCs and the disposal environment (facility + outside the facility)	Understand the form and speciation of the pre- treated COCs in the waste form	Understand the form a speciation of the pre- treated COCs near and far field (physical, geochemical, radiological in the disposed waste form a subsequently in the log term environment)
WF-1	Waste Form	Waste Form Development	Insufficient understanding of the key chemical, physical, radiological properties that impact COC release mechanism and performance to make decisions	Need to know those chemical/physical radiological properties that impact COC release mechanisms and performance Need a theoretical understanding, body of evidence, modeling and test program that provides the needed information.	Data on the waste form matrix Any available information on interactions between matrix and COCs Disposal and environmental system definition Consensus test methods	Agreed upon list of properties that are key the COC release mechanism Appropriate models/confirmation of models for use in testi and performance assessment
WF-2	Waste Form	Contaminant Release	Could overanalyze release scenarios that are not important or not realistic An important scenario might not be captured in the chosen tests	Need to define which tests are needed to understand which scenarios Need to get the right balance (necessary and sufficient) of reasonable scenarios and corresponding test methods Need to evaluate stakeholder views, scenarios, and waste form-specific mechanisms and data Need to prioritize the release scenarios	Scenarios from PA (e.g., flood, intruders, ice age, volcanoes, earthquakes) Stakeholder views about realistic scenarios	Confidence that you're using the right scenari and test methods Limit on defined cases and testing required Scenario-specific tests needed
WF-3	Waste Form	Long-Term Performance Assessment	Environmental Conditions in Disposal Facility as a Function of Time	Define the conditions, including uncertainties and off-normal conditions, under which waste form characteristics and release rates are to be determined	Initial estimates of bounds of environmental conditions for disposal	Provides conditions for contaminant release testing and evaluation
WF-4		Initial understanding of waste form environmental interactions				

iccessors

e form and ne prenear and cal,

the e form and n the longent)

ist of are key to se

nation of in testing ce

it you're scenarios ds

ed cases uired

fic tests if

tions for lease luation

Label	Group	Element	Risk or Uncertainty	Need Description	Key Inputs/Predecessors	Outcomes/Su
TM-1	Waste Form	Testing Methodologies	Trying to accelerate may change COCs release behavior (e.g., temperature may change the form of Tc and therefore change how it is released)	Need to understand the stability and properties of COCs and waste form matrix under the full range of proposed accelerated conditions	Existing body of evidence (e.g., data and literature review) Data gap analysis	Testing to fill da
TM-2	Waste Form	Testing Methodologies	Accelerated testing might not adequately reflect long-term behavior	Need to determine whether the test, applied to the specific waste form represents long-term performance, is appropriate for the specific waste form and the specific property you're investigating Need to determine how to predict long-term behavior from short-term [accelerated] data/information	Data from testing natural and manmade analogues (including historical analogues) Waste form (or waste form class) Test and data	Conceptual mod waste form agin release (behavio PA Set of improved accelerated tests confidence in ex tests
					Thermodynamic database	Thermodynamic predictions
TM-3	Waste Form	Testing Methodologies	Cured samples may not have same properties of the ultimately disposed waste form Samples may cure at different rates	Need consistent methods for curing samples and projecting the mineral composition and key chemical and physical properties to the ultimate waste form	Quality control Characteristics as a function of curing time Existing process knowledge (existing body of knowledge) Present data on waste	Consensus samp method for that form Sample curing n predict ultimate form performan
TM-4	Waste Form	Waste Form Development	Waste forms may perform differently at different scales	Need to know the final scale – what does full scale means for this waste form process Need to know what scale is necessary to validate the process Need to demonstrate the final waste	form materials Scale up testing results (results of testing to feed process parameters for scale up) Identification of process technology/equipment	Confidence in fu performance
				form process at full scale		
TM-5			Waste Form Package			

data gaps

nodel of ging and vior) for the

ed or new ests or better existing

nic

mple curing at waste

g method to ate waste ance

n full scale

			Risk or		Key	
Label	Group	Element	Uncertainty	Need Description	Inputs/Predecessors	Outcomes/Suc
WFA-1	Waste Form	Long-Term Performance Assessment	Waste Form Aging	Release rates for the long term (thousand years) Changes in physical properties/ degradation of waste form	Conditions to consider in developing understanding of waste form aging	Models of waste aging for use in performance ass
				Need from performance assessment the scenarios to assess the characteristics and performance of the waste form		
				Define the conditions to be considered in examining long term waste form behavior		
WFA-2	Waste Form	Testing Methodologies	Don't have an adequate	How do those changes in waste form aging impact the release rate Need to identify aging processes	Properties of COCs and waste form matrix and	Input into the PA
			understanding of aging processes	Need testing methods that identify and mimic aging processes	disposal environment	Improves unders of the aging proc
				Characteristics and consequences of the aging processes	Natural or manmade analogues	Improved confid the waste form
					American Society for Testing and Materials (ASTM) C-1174 (a protocol to predict long term performance from short term tests)	
WFA-3	Waste Form	Contaminant Release	Don't know how to account for aging in waste form development	Need to define aging scenarios that are considered in the PA (e.g., flooding, erosion, carbonation, subsidence, cracking, ice age,	List of aging scenarios Correct release mechanism and how to accelerate it	Leach rate data of equation/express parameters and mechanism as a
			development	microbial and radiolysis and time frame, etc.)	without changing it	of aging phenom (will provide inp
				Need to know the ways the waste	Disposal environment	the model)
				form itself will age (e.g., phase change)	PA scenarios	Test protocols to aging
				Need to understand how to appropriately extrapolate and accelerate testing to understand how the release mechanism will behave over time in the disposal environment		

ste form in assessment

PA

erstanding rocess

fidence in

a or ession, d a function omena inputs to

to address

Label	Group	Element	Risk or Uncertainty	Need Description	Key Inputs/Predecessors	Outcomes/Succes
WFA-4	Waste Form	Waste Form Development	Radiological damage/stability taken into account?	Need to know whether radiation will damage the waste form and/or affect the release mechanism	Co disposal configuration Rad inventories Packaging	Technical basis for administrative contro
				Need to know whether co-disposal with radiologically active wastes will affect the waste form	technology/types of containers and design	Might drive a need f specific testing
				Need to know whether secondary wastes should be isolated through administrative controls		
WFA-5	Waste Form	Contaminant Release	Non-aqueous release mechanisms may be overlooked (e.g.,	Need to consider non-aqueous pathways and rule them in or out [see release mechanism understanding	Phase behavior for COCs Temperature of disposal	Correct release mechanism is determined
			Iodine vapor)	stuff above]	system	
					Vapor pressure for specific COCs	Conditions under wh vapor is a problem a understood
						Phases are accounted
DI-1	Waste Form	Disposal System Interactions	Impact on waste performance of a changed surface environment	An assessment of the impact of a changed surface environment on the disposal system performance (e.g. increased nitrate from fertilizer). The	Credible changed environmental condition scenarios	Performance of the v forms as part of the disposal system. Affects waste form
				assessment should include intruder scenarios	Intruder scenarios	selection, waste acceptance criteria, disposal system desi
DI-2	Waste Form	Disposal System Interactions	Impact to vadose zone/groundwater outside disposal facility	An assessment of the impact of the leachates on the transport of contaminants beneath the disposal facility	Leachate composition	Performance of the v forms as part of the disposal system. Affects waste form selection, waste acceptance criteria, disposal system desi
DI-3	Waste Form	Disposal System Interactions	Impacts to other parts of facility (materials	An assessment of the impact of the waste form, e.g., leachate, fine grain	Leachate composition	Performance of the v forms as part of the
		Inclucions	compatibility),	particulates or overweight waste form on disposal system components beneath the wastes	Waste form weight loading on disposal system	disposal system. Affects waste form selection, waste acceptance criteria, disposal system desi

sis for e controls

need for

nder which blem are

counted for

of the waste of the em. form ste iteria, em design of the waste of the em. form ste iteria, em design of the waste of the em. form ste iteria, em design

Label	Group	Element	Risk or Uncertainty	Need Description	Key Inputs/Predecessors	Outcomes/Successors
DI-4	Waste Form	Disposal System Interactions	Impact to surface barrier (subsidence)	An assessment of the impact of waste forms on the upper barrier. Need to minimize subsidence or expansion leading to compromise of surface barrier	Compressive strength and volume changes as a function of time and disposal environment	Performance of the waste forms as part of the disposal system. Affects waste form selection, waste acceptance criteria, disposal system design
DI-5	Waste Form	Disposal System Interactions	Impacts of waste form interactions among co-disposed forms	An assessment of the impacts of various waste forms on the release rates of each waste form in the disposal facility, for example temperature, moisture, aqueous chemical environment (pH, eH, composition), gamma dose, supported by adequate testing and modeling.	Inventories of co-disposed waste forms and performance parameters Disposal conditions	Performance of the waste forms as part of the disposal system. Affects waste form selection, waste acceptance criteria, disposal system design
DI-6	Waste Form	Long-Term Performance Assessment	Change in Chemical Form of Contaminant in Disposal Environment (Single waste form)	Need model that takes into account changes in the chemical form of the contaminant and its impact on contaminant release (for example from secondary waste pretreatment/treatment, immobilization disposal facility design).	Secondary Waste Composition Plans for secondary waste treatment processes Processes/models for chemical transitions in the waste form/vadose zone	Secondary waste pretreatment/treatment process selection Secondary waste form selection
PAM-1	Waste Form	Contaminant Release	What expression will be used to express release rate mechanism—how to model the selected release mechanism	Need to confirm or modify the release rate model to accommodate changes in release rate as a function of aging [Addressed in the waste form development chart in the translation thing]	Basic model & parameters Release rate test data List of COCs Aging scenario(s)	Confirming the model in use or modifying it
PAM-2	Waste Form	Testing Methodologies	Test program may not adequate bound various sources of uncertainty	Need to document uncertainties from the various tests	Precisions and biases of the test results Round robin results/inter- and intra-lab variability	Test data with uncertainties documented

	C		Risk or		Key	0-4
Label	Group	Element	Uncertainty	Need Description	Inputs/Predecessors	Outcomes/Successors
PAM-3	Waste Form	Testing Methodologies	True release is outside the allowable range from the PA assessment	Need to test or model or consider off normal conditions	Definition of off normal conditions Acceptable model capable	Confidence in the waste form behavior Test results to support
			Off normal condition	Evaluation of accidents/incidents	of the evaluation	development of bounding conditions
			under which the waste form performs in a way not predicted by the model	[NOTE: Two types of off normal conditions. Experiments and conditions that you may want to look at to increase understanding. Experiments and conditions that are accounted for in the PA]	Process knowledge	-
PAM-4	Waste	Waste Form	Insufficient	Need to know those	Data on the waste form	Agreed upon list of
	Form	Development	understanding of the	chemical/physical radiological	matrix	properties that are key to
			key chemical, physical, radiological properties that impact	properties that impact COC release mechanisms and performance	Any available information on interactions between	the COC release mechanism
			COC release mechanism and	Need a theoretical understanding, body of evidence, modeling and test	matrix and COCs	Appropriate models/confirmation of
			performance to make	program that provides the needed	Disposal and	models for use in testing
			decisions	information.	environmental system definition	and performance assessment
					Consensus test methods	
PAM-5	Waste	Testing	Waste form	Need test methods to characterize	Defined disposal	Data to support model
	Form	Methodologies	environment interactions (e.g.,	interactions with the disposal environment over time and define	environment, inc. waste forms (including	development/definition
			water and air, disposal system,	models	characterization of the disposal site)	Input into the PA
			other waste form co disposed) are not		Definitions of off normal	
			adequately understood		conditions	
					Existing aging, transport, thermodynamic and kinetic models	
					Existing testing methodologies	
PAM-6	Waste Form	Long-Term Performance Assessment	Release Rate of Waste Form as a Function of Time	Technically defensible model of the release from the waste form in response to the environmental conditions in the context of a PA	Contaminant release model	Provides estimated release from waste form (to be refined)
				conditions in the context of a PA. For example, perhaps includes a model to evaluate the thermodynamic and kinetic compatibility with the disposal environment		Input from waste form selection

			Risk or		Key	
Label	Group	Element	Uncertainty	Need Description	Inputs/Predecessors	Outcomes/Successors
PV-1	Waste Form	Performance Validation	Validation of Waste Form Performance before Disposal	Need demonstrate the representativeness of small-scale laboratory studies and modeling studies. The validation program should focus on the demonstration in a system environment, the performance of the waste form(s) and should include appropriate scale, accelerated testing, the disposal conditions (such as co- disposed wastes).	Waste form(s) for validation Previous testing Performance assessment analyses	Reduced uncertainty in performance of selected waste form(s) Model support for performance assessment
				Determine the elements and implementation of the performance validation program before the disposal of waste.		
PV-2	Waste Form	Performance Validation		Monitoring of disposal system performance to confirm design and meet regulatory requirements.	Monitoring design Disposed waste	Confirmation of protection of public health and safety
				Elements may include sub-facility leachate analyses, specialized instruments such as imbedded sensors (moisture, nitrate, radioactivity),	Evaluation of specialized instruments	Meets regulatory requirements PA maintenance
PV-3	Waste Form	Performance Validation	Role of Analogues	Assessment of natural and man-made analogues and other disposed waste forms to address the long-term performance of waste forms.	Waste forms selected for further development/ evaluation Past work on analogues	Reduced uncertainty in waste form selection and performance of selected waste form(s)
						Model support for performance assessment
PV-4	Waste Form	Contaminant Release	The release mechanisms in the environment not	Need to identify and understand release mechanism over time in the disposal environment (e.g., co	List of aging scenarios Correct release mechanism	Confidence that you understand the release mechanism
			clearly understood (may perform	disposal, multiple waste forms, pH, Eh of disposal environment	and how to accelerate it without changing it	Leach rate data or
			differently than in lab testing)		Disposal environment	equation/expression, parameters and mechanism (will provide
					PA scenarios	inputs to the model)
						Recommendations for test bed design and test bed results

			Risk or		Key	
Label	Group	Element	Uncertainty	Need Description	Inputs/Predecessors	Outcomes/Success
PDS-1	Waste Form	Performance Validation	Adequate Process Control (QA/QC) for	Need to identify key waste components, materials and process	Waste form selection	Sampling plan
			Ensuring Acceptable Waste Form	parameters and ranges to ensure final waste form product meets	Materials variability and associated test results	Process control strates
			Production	specifications		Waste form qualificat
					Process flowsheets and	plan
					operating parameters	
					Performance assessment	
PDS-2	Waste	Waste Form	What is the physical	Need a physical description of the	Process	Container design
	Form	Development	form of the treated waste (what is the	final waste form	characteristics/description	Waste form geometric
			waste form)?	Need to know physical form of 2W in treated matrix (big pieces, granules,	Process conceptual design	(exposed) surface area
				pellets, large monoliths)	Container design	volume futio
					C	
PDS-3	Waste	Waste Form	What is the physical	Need a physical description of the	IDF/transportation/other	Total package release
	Form	Development	form of the waste	final waste form package	limits on	all COCs
			form package?		containers/packages	
				Need to know how to deal with large	.	Input into PA
				packages in treatment and in the	Interactions between	
				disposal facility	package material and waste form	
					XX71 /1 / 1 1'/	
					Whether you take credit for the package in	
					calculating release rates	
PDS-4	Waste	Waste Form	What are the process	Need to know which process-specific	IDF waste package	Representative and
	Form	Development	parameters for scale-	chemistry factors affect the ability to	requirements	predictive information
			up	scale up the process		about waste form at a necessary scales
				Need lab, bench and pilot scale (min.		neeessary seares
				1/10 full scale) testing		Confidence in full sca performance
				Need to determine if full scale testing		F
				is needed		
PDS-5			Pilot-Testing for	Minimum 1/10 scale pilot scale		
			process validation	testing required for technical maturity		
				validation		

l strategy

ualification

eometric face area to

release for

e and ormation orm at all les

n full scale

Label	Group	Element	Risk or Uncertainty	Need Description	Key Inputs/Predecessors	Outcomes/Succes
DQ-1	Waste Form	Testing Methodologies	Data quality (DQ)	Need to know external and internal drivers for what data quality are needed (including accuracies, precisions, detection limits) Need a data quality objective (DQO)	Existing QA framework/drivers Disposal facility requirements Waste form performance requirements Information on propagation of uncertainties	Quality data Defensible data Know how many an what kind of sample you need to test to n various decisions Managing uncertain
REG-1 WAC-2	Waste Form	Waste Form Development	How to translate PA annual fractional release rate into waste form requirements?	Need to a reviewed and technically sound method to translate the release rate and other requirements into a set of preliminary waste form requirements. [Need peer reviewed agreed to test standards/methods and way to develop waste form requirements] Need a way to compare lab findings on release to the release rate.	Environmental performance standards that must be met IDF waste acceptance criteria (should be consistent) 435.1 and AEA requirements Fractional release rate (from IDF PA/Fred) Standard way to address long-term aging of the	List of parameters a limits for the waste form(s)
REG-2 WAC-3	Waste Form	Long-Term Performance Assessment	Target Release Goals for Waste Forms	Using PA methods, define the release goals, including uncertainties and off- normal conditions, for which waste form release rates are to be judged. PA methods should be used iteratively and as often as needed to support waste form development and selection	waste form Initial release models and inventory	Input for waste forn selection
WC-1 WTP-1 AWT-1	Waste Form	Waste Form Evaluation and Selection	Process differences associated with solids solid waste streams			

any and samples est to make ions

certainties

eters and waste

te form

			Risk or		Key	
Label	Group	Element	Uncertainty	Need Description	Inputs/Predecessors	Outcomes/Suc
WC-2 SIM-4	Waste Form	Waste Form Development	Waste stream compositions and variations in composition (i.e., water content, contaminant composition both hazardous and	Need an envelope (or range) for the liquid waste stream and for the carbon beds and for the silver mordenite Need an envelope for the physical characteristics of the wastes to be treated (e.g. big pieces, other?)	Waste composition Waste chemical, physical and radiological properties, physical forms, characterization and range (Coming from flowsheets)	Waste forms that handle the range variability Surrogates Rad and nonrad s compositions
			radioactive, bulk and minor chemical COCs that might impact waste form and properties important to performance)	Need to test the waste form over a range of expected compositions		
WC-3 TI-3	Waste Form	Waste Form Evaluation and Selection	Tertiary waste from 2 nd waste form creation	Identify impacts (environmental, programmatic, and cost) of tertiary wastes associated with each	preliminary design material balance flowsheet	no orphan wastes ability to get per
				secondary waste form process (types, amounts, compositions, variability, uncertainness, treatment requirements, disposal pathways, costs)	volume available disposition routes (if any)	information need verify complete evaluation of the
WC-4 SIM-5	Waste Form	Waste Form Development	Basing a lot of decisions on predicted flowsheet information because	Need an agreed upon way to manage this risk through testing protocols (e.g., use wider range of possible composition ranges; run more	Decision on early LAW or decision to carry both pathways forward	Confidence that j can handle the ra compositions
			there's not actual stream composition data	extensive stimulant tests, etc.)	Decision on supplemental treatment (but can make a lot of progress proceeding on WTP in the meantime)	
					Target composition(s) and agreed upon range(s) Need to pin down the predicted flowsheet info/variability for WTP and any additional treatment	
WC-5	Waste Form	Waste Form Evaluation and Selection	Radiological controls and associated design considerations	What is the radiologic profile of each secondary waste stream (ETF waste is different from ion exchange resins) Define administrative controls to manage ALARA and disposal [NOT RELEVANT TO WASTE FORM EVALUATION & SELECTION, OUT OF SCOPE, because there will be admin controls for processing and disposal]		

nat can ge of

l simulant

tes

ermits

eeded to te he system

at process range of

Label	Group	Element	Risk or Uncertainty	Need Description	Key Inputs/Predecessors	Outcomes/Su
	Waste Form	Waste Form Evaluation and Selection	What modeling is needed	(See WF-1)		
	Waste Form	Waste Form Evaluation and Selection	Can waste form be seen as a resource?	Unlikely		
	Waste Form	Waste Form Evaluation and Selection	Total system evaluation— pretreatment implementation time	??????		
	Waste Form	Waste Form Development	What modeling is needed	[Captured above](See WF-1)		
	Waste Form	Contaminant Release	Scale-up has the same release profile as small scale	[Addressed previously in waste form development chart](See TM-4)		
	Waste Form	Contaminant Release	How do/what are the detailed properties/ parameters of the waste form that influence release (lab- and process- scale)	[Addressed in waste form development chart](See WF-1)		
	Waste Form	Contaminant Release	How release mechanisms and/or properties change over time	[Addressed in aging](See WFA-1)		
	Waste Form	Contaminant Release	Adequate understanding of release mechanism is needed	[above, above](See WF-1, PAM-1, PV-4)		
	Waste Form	Contaminant Release	Which release scenarios are important	[Above](See WF-2)		
	Waste Form	Testing Methodologies	What is the fundamental mechanism to model	[See waste forms & contaminant release charts](See WF-1, PAM-4)		